ANNUAL REPORT 2023

TABLE OF CONTENTS

- Financial Statement
- Officers and Directors Fiscal Year 2023
- Our Mission
- Download Annual Report

INTRODUCTION

- Directors' Letter
- IMPACT
 - Fidelity Investments Changes the Landscape for Students of Color via \cdot INSPIRE Largest Corporate Gift in UNCF's History
 - Wakanda Forever!!! HBCUs Forever!!!
 - Healthy Minds are a Priority: **Promoting Mental Health and** Wellness of Black College Students

• INVEST

 UNCF and Gray Foundation Partnership Provides a Pathway for More New York City Students to Attend HBCUs

• INNOVATE

- UNCF and EA Madden Scholars Aiming to Take Gaming Industry to **Next Level**
- The HBCU Effect is Real
- **UNCF Reimagines Online Education** with HBCUv™ Platform
- Inspiring Transformative Change in K-12 Education

- Bennett College is Preparing Women of Color to Lead with Purpose, Integrity and a Strong Sense of Self-Worth
- Why I Serve: Dr. Blondean Davis, a Visionary Educator with a Passion for **UNCF and HBCUs**
- Hip Hop Raised more than a Half-Million Dollars in Houston to support **HBCU Students**

- UNCF, Thurgood Marshall College
 Fund and Partnership for Education
 Advancement Announce Historic
 Collaboration to Improve
 Socioeconomic Outcomes for Black
 Communities
- Ralph Lauren Corporation and The Ralph Lauren Corporate Foundation Help Light the Way for HBCUs Students

Our Mission

UNCF envisions a nation where all Americans have equal access to a college education that prepares them for rich intellectual lives, competitive and fulfilling careers, engaged citizenship and service to our nation.

UNCF's mission is to build a robust and nationally recognized pipeline of underrepresented students who, because of UNCF support, become highly qualified college graduates and to ensure that our network of member institutions is a respected model of best practices in moving students to and through college.

UNCF's North Star is to increase the total annual number of African American college graduates by focusing on activities that ensure more students are college-ready, enroll in college and persist to graduation. This is done through a three-pillar strategy:

- Positioning member institutions as a viable college option for students and investing in institutional capacity to improve student outcomes.
- Creating transformational support programs to ensure that students are enrolling and persisting through college completion.
- Building awareness of educational attainment and cultivating college-going behaviors within the African American community.

Our Momentum toward Growth Continues

A Message from the Chair of the Board and the President and CEO Dear Friend, Welcome to UNCF's 2023 fiscal year Annual Report. We are thrilled to report that UNCF had a record-breaking performance. Our fundraising total gifts exceeded \$360 million —a record for total donations in a single fiscal year in UNCF's history. Over the past three years, UNCF has raised more than \$800 million to support HBCUs and the students they serve through scholarships, emergency student aid, scholarship endowments and capacity building for UNCF-member institutions. And over the last 10 years, we have awarded \$1 billion in scholarships to more than 100,000 students. Undoubtedly the biggest news of fiscal year 2023 was the Fidelity Scholars Program, which you will learn more about in this annual report. On Jan. 17, 2023, UNCF received its largest single corporate gift in its history. Fidelity Investments donated \$190 million to UNCF to create a social impact scholarship for the "mighty middle," those students with 2.5 to 3.5 GPAs who are not often highly recruited candidates for elite schools and therefore wouldn't otherwise benefit from a program like this one. Under the program, up to 2,500 underrepresented students of color in 11 states will receive full scholarships and wrap-around services needed to ensure their success. In this fiscal year, UNCF's Direct Response Program again showed its extraordinary fundraising power and resilience by generating \$13.67 million from individual donors through our direct mail and online engines. This was made possible by the generosity and steadfast support of 158,000 individual donors. Thanks to this strong donor support and dedicated UNCF team, we continue to deliver on our unwavering mission. As we look ahead, we are determined more than ever to continue building a robust and nationally recognized pipeline of African American students in ways that help them become highly qualified graduates and leaders in our society. Yet, we still have a lot of work to do. Three recordsetting years of fundraising does not erase decades of societal struggle. Despite the challenges facing our students and HBCUs in fiscal year 2023, thanks to you, our loyal supporters, partners and donors, UNCF remains steadfast. This annual report highlights several of the amazing accomplishments we have achieved with your help. As you peruse this report, you'll read stories that clearly demonstrate how HBCUs fuel the American middle class and elevate the social mobility of Black students, mostly firstgeneration and from low-income families. Discover how UNCF is reimagining online education with HBCUv™, a shared online platform where students, educators and staff are enabled to learn, develop and build community from anywhere. Once developed, HBCUv™ will offer best-in-class remote education, community engagement and career pathways to students seeking an HBCU education. Learn how we partnered with the Thurgood Marshall College Fund and Blue Meridian Partners to launch a landmark collaboration to drive tangible, long-term progress across HBCUs and impact the Black economy. Called the "HBCU Transformation Project," the first-of-its-kind collaboration

aims to increase HBCU sustainability, improve student outcomes in retention and graduation rates, expand enrollment and increase capacity building with faculty and staff. You can learn more about supporters like educator Dr. Blondean Y. Davis who for decades has raised money to support the work of UNCF and students of color to fulfill their dreams of attending college. Read stories about financial support UNCF received in fiscal 2023 from several of our corporate partners including Fidelity Investments, Blue Meridian Partners, Ralph Lauren and The Gray Foundation. And, we're also featuring a story about a collaboration between UNCF and renowned video game publisher EA Madden that created a scholarship program supporting and empowering aspiring students interested in pursuing careers in the gaming industry. As you read these and other articles within this annual report, know that the investment of your talent, time and treasure is greatly appreciated and valued. We need your continued support to help us transform and fuel HBCUs to develop the future generation of diverse, American college-educated talent to lead us all to better futures. Finally, whether you've invested in UNCF's schools and students for years, or this is the first time you're considering joining us, let our years of success inspire you to make our indelible motto, "A mind is a terrible thing to waste"®, your own. Sincerely,

Milton H. Jones, Jr. Board Chair, UNCF Michael L. Lomax, Ph.D. President and CEO, UNCF

IMPACT

Fidelity Investments Changes the Landscape for Students of Color via Largest Corporate Gift in UNCF's History




Y23 was quite an impactful year for UNCF—the organization received its largest philanthropic corporate gift ever from Boston-based financial services leader Fidelity Investments, launching the Fidelity Scholars Program.

Part of its long-standing commitment to financial education and inclusion, Fidelity donated \$190 million to UNCF. The gift was part of its overall \$250 million Invest in My Education (ME)SM initiative. Launched in early 2023, the social impact program was built by Fidelity and its philanthropic partners and provides access to education and ongoing support to students from underrepresented populations and historically underserved communities who have faced systemic barriers and challenges to economic mobility. It intends to reach 50,000 students across five years.

"Invest in My Education upholds Fidelity's most fundamental value—to empower individuals to strengthen and secure their financial futures," said Pamela Everhart, head of regional public affairs and community relations, Fidelity Investments. "By taking a unique, long-term and holistic approach,

Invest in My Education has the potential to support economic mobility for up to 50,000 students over the next five years—and that is really just the beginning."

To inform the work and connect resources with the students and communities most in need, Fidelity engaged several strategic partners including UNCF.



"This is an incredibly generous gift from Fidelity Investments," said Dr. Michael L. Lomax, president and CEO, UNCF. "We are delighted to partner with a premier global financial services company to do this work. The Fidelity Scholars Program is exemplary, innovative and demonstrates the company's commitment to provide equal educational opportunities for low-income and underrepresented students who do not have the advantages of other students."

The program is consistent with UNCF's mission as the nation's largest private scholarship provider to students of color, administering an array of small and large scholarships that have helped more than 500,000 students to earn college degrees with the support of institutional philanthropic partners and individual donors.

"Fidelity's extraordinary gift will encourage other corporate leaders to get involved and show their commitment for the education of bright, promising student scholars who simply need the financial resources and support services to achieve their college and career aspirations," said Milton H. Jones, Jr., chairman, UNCF Board of Directors.

The Fidelity Scholars Program features annually renewable, need-based, last-dollar scholarships with comprehensive wrap-around support services for eligible students.



"The design of this program is specifically geared to the mighty-middle, students with 2.5 to 3.5 grade point averages, who are often overlooked for scholarship opportunities and need significant financial support," noted Larry Griffith, executive vice president, programs and student services, UNCF. "This is not a transactional program, but a transformational program giving striving achievers a substantive scholarship and a comprehensive set of services based on research and best practices that UNCF has developed over the last 79 years."

Student participants must pursue a bachelor's or an associate degree at an accredited not-for-profit, four-year or two-year college or university, (including minority serving institutions (MSIs) and historically Black colleges and universities (HBCU)s, or a not-for-profit certificate program within the state of their residence. The program also covers the cost of certain certificate and training programs.

"As a UNCF-HBCU president, I am confident that this program will have major impact on HBCUs and minority-serving institutions of higher education," said George T. French, Jr., Ph.D., president of UNCF-member Clark Atlanta University and chair of UNCF's member presidents. "The participating colleges and universities include HBCUs, state-funded, small private schools and community colleges that do the heavy lifting, but don't often have the financial resources to support their students."

In September 2023, the Fidelity Scholars Program hosted orientation sessions for students in Massachusetts, Texas and North Carolina for the 200 students that comprised the inaugural class of scholars. The agenda included program expectations, mentoring, leadership, financial aid and health and wellness workshops. Students also met and interacted with their Fidelity mentors and college success coaches.



In the fall of 2023, the program expanded to Florida, New Jersey, New Mexico and Washington, DC. Over the next five years, the Fidelity Scholars Program will provide funding and support for more than 2,500 talented students in areas where Fidelity has a significant presence across the country.

"Fidelity Investments is providing an unparalleled opportunity for some of the most deserving, overlooked and vulnerable students to graduate with little to no college debt," said Paulette Jackson, senior vice president, national

development and operations, UNCF.

This philanthropic milestone is a sterling example of how UNCF and its corporate partners are helping to achieve better futures for historically underrepresented and underserved students.

IMPACT

Wakanda Forever!!! HBCUs Forever!!!



ometimes you can't see the forest for the trees. How many times have we heard that adage? The world was introduced to the mythical country Wakanda in the original "Black Panther" movie, starring award-winning actor and Howard University alum, Chadwick Boseman.

Hidden deep in the forest, this isolated Third World country was only known by its people; and behold, this isolated African nation is a technologically advanced wonder. Technology so superior, the people of Wakanda believed they needed to protect it from the rest of the world.

And now with the release of the "Black Panther: Wakanda Forever" movie, the people of Wakanda have decided to share their advanced technology with people outside of their country. They are on the precipice of telling the world

who they are, why they matter and why everyone else should pay attention to them.

That is precisely the moment historically Black colleges and universities (HBCUs) find themselves in today.

There were the murders of George Floyd and Breonna Taylor in 2020, the racial and social unrest that followed and tragedies that befell so many others—but we still are inspired by their memories. People began looking beyond the trees and started viewing HBCUs in a different manner.

However, that's not new to those of us who are HBCU alums and advocates for these exceptional institutions.

Even when others, even those in our community, approached HBCUs from a deficit narrative and thought only state flagships and Ivy Leagues had value in changing society, we held true to their value of wanting and specializing in educating the progeny of slaves no matter their economic situation.

Welcome home.

We've always approached them as institutions going from strength to strength, even if the areas where HBCUs are strong differ from other types of institutions.

That's our belief and commitment at UNCF (United Negro College Fund) as we approach our 80th anniversary in 2024.

We're not solely advocating for 101 institutions; we're advocating a position that HBCUs should be prominent in the discussion about the future of all higher education in America.

Without question, HBCU fever, like Wakanda Forever fever, is rampant. Whether it's Georgia gubernatorial candidate Stacy Abrams dancing the "Electric Slide" at the "Spel-House" homecoming, or actress Angelina Jolie hanging out with her daughter at Spelman, or Coach Deion "Prime" Sanders leading his undefeated Jackson State University football team on to the battlefield to the hip hop song, "Here I Go," by Mystical, HBCU homecomings are off-the-chain.

And for good reason.

While most colleges and universities are experiencing declining enrollment, online schools and HBCUs see increases, based on a recent <u>report</u> from the National Student Clearinghouse.

College enrollment dropped for the third consecutive school year after the start of the pandemic, dashing universities' hopes that a post-Covid rebound was at hand.



HBCUs saw an enrollment uptick of more than 6% among freshmen.

And not surprising. No institutions of higher learning can do what HBCUs do for Black students: producing 80% of America's Black judges, 50% of the country's Black doctors and 50% of its Black lawyers.

Again, welcome home.

While totaling only 3% of all colleges and universities, UNCF institutions and other historically Black colleges and universities are highly effective, awarding 15% of bachelor's degrees, 5% of master's degrees, 10% of doctoral degrees and 19% of all STEM degrees earned by Black students in higher education.

HBCUs have a 34% mobility rate of moving their students from the bottom 40% in household income into the top 60%. This is double the national average and five times more than lvy institutions.

And yet, unlike the producers and corporate sponsors of "Black Panther: Wakanda Forever," who get richer by the hour, HBCUs remain chronically underfunded.

In that spirit, I am making a call to action to HBCU alumni, fans and supporters not only to wear the HBCU hoodies, sweatshirts and tee-shirts, like they wear the Wakanda Forever and Black Panther paraphernalia but to increase your spending with HBCUs with the same enthusiasm as you do Black Panther.

Enjoy the tailgate parties at homecoming, but don't shortchange your alma mater in donations and charitable gifts.

These very real institutions need your support to improve infrastructure and innovate to offer the best possible learning experience for their students, and they need your support.

Another major way you can support HBCUs is to join UNCF (United Negro College Fund) in our advocacy efforts to get Congress to pass the HBCUs IGNITE Excellence Act, H.R. 8803. This bill is the most important single piece of legislation for HBCUs before this Congress, and it must be passed by both the House and Senate prior to adjournment.

The bill would require the U.S. Department of Education to disperse grants for constructing new campus buildings, expanding broadband access, and acquiring research and instruction equipment specifically at historically Black colleges and universities (HBCUs) and qualifying minority-serving institutions (MSIs), such as Hispanic-serving institutions (HSIs) and Asian American- and Native American Pacific Islander-serving institutions.

The time is now for Democrats and Republicans to join us and pass this bill, just as they worked together to pass the FUTURE Act in 2019.

Wakanda Forever!!! HBCUs Forever!!!

And to those who are starting to understand our value – on behalf of all HBCU alums, welcome home. We belong to you, too.

Lodriguez Murray is senior vice president, public policy and government affairs, UNCF (United Negro College Fund), the nation's largest private provider of scholarships to minority students.

IMPACT

Healthy Minds are a Priority: Promoting Mental Health and Wellness of Black College

Students



DR. JAN COLLINS EAGLIN (RIGHT) OF THE STEVE FUND JOINS UNCF ICB'S VICTORIA SMITH, ESQ., TO ANNOUNCE THE LAUNCH OF THE BLACK COLLEGE MENTAL HEALTH COMMUNITY OF ACTION DURING UNITE 2022 IN ATLANTA, GA. PHOTO CREDIT:

ANDREW HUTH

he lengthy COVID-19 pandemic and heightened racial tensions across the United States intensified the urgency of increasing the reach and impact of mental health programming to support the mental health and well-being of students, faculty and staff at HBCUs and predominantly Black institutions (PBIs).

To address this situation, UNCF established a partnership with The Steve Fund, the nation's leading organization focused on promoting mental health and emotional well-being of young people of color.

Through the partnership, UNCF and The Steve Fund launched a newly established mental health initiative with customized strategies, content, programs, resources and events all designed to build knowledge and establish a community of action around mental health and emotional well-being of students, faculty and staff on HBCU and PBI campuses.

The partnership kicked off with a survey to announce the new initiative, which was distributed to HBCU students, faculty and staff to gauge the state of mental health on HBCU campuses. The organization received responses from 342 students and 419 faculty and staff representing 47 HBCUs. Among the findings:

- Students, faculty and staff all agree the top three mental health concerns for college students are: stress, anxiety and depression.
- More than 65% of students shared that in a mental health crisis, they are most likely to speak to friends or family members.
- While 83% of students believe their campuses are addressing mental health and wellbeing, 45% of students surveyed said they would not speak to anyone if they were in a mental health crisis.
- An overwhelming majority of students, faculty and staff shared that they would like
 to keep informed on resources about mental health and well-being, yet 25% of
 faculty/staff shared there is no training available about student mental health and
 wellness.
- 72% of students are aware of their options for mental health counseling through their college/university, but only 52% feel comfortable visiting the university counseling center when a mental health issue arises.

"The Steve Fund is working to position UNCF students to achieve optimal mental health by equipping them with the skills, tools and knowledge they need to thrive as young adults, scholars and leaders," said Dr. Annelle Primm, senior medical director at The Steve Fund. "Through our collaboration with the UNCF, the Steve Fund expands its important partnership with higher education to foster the emotional well-being of students of color through productive dialogue, effective policies and successful promotion of access to potent, culturally salient resources. It is imperative that the Steve Fund supports HBCUs in their critical mission. Our partnership in the mental health initiative is a strategic investment which will enhance cultivation of student potential and success."

The objectives of the new partnership are to:

- Reduce stigma and promote knowledge, dialogue and awareness around the mental health needs of HBCU and PBI students
- Engage HBCU campus leaders and mobilize a commitment to prioritize mental health support systems and services on their campuses
- Provide curated mental health recommendations to help HBCU and PBI administrators support their students

- Support HBCU and PBI institutions in their vitally important mission by assisting them as they promote student potential and success
- Provide the necessary tools, resources and supports HBCU and PBI students need to remain or become mentally well so they can advance their personal goals to matriculate through college and become the future leaders of tomorrow

"COVID-19 revealed just how much infrastructure and additional staff are needed to adequately support students, faculty and existing staff on HBCU campuses. We already know that the students we serve and their educators must respond to generational trauma, racism and disinvestment to thrive—each of these challenges takes a toll on student and faculty mental health. Our schools and institutions need support to develop new and sustainable ways to provide care, mentorship and compassion to students, staff and community members," said Dr. Michael L. Lomax, president and CEO, UNCF. "Through this partnership with The Steve Fund, we will begin to develop programs and resources that will aid HBCUs in creating an environment conducive to mental health and the emotional well-being of students."

INNOVATE

UNCF and EA Madden Scholars Aiming to Take Gaming Industry to Next Level



collaboration that began during the pandemic blossomed in fiscal year 2023. UNCF and renowned video game publisher EA Madden created a scholarship program in 2020 with the aim of supporting and empowering aspiring students interested in pursuing careers in the gaming industry.

On March 23, 2023, more than 20 students who received EA Madden scholarships went to Electronic Arts (EA) Orlando for a full day of behind-the-scenes action, showcasing how the EA SPORTS team builds some of the most popular games in the world, celebrating the students and highlighting the many opportunities available to them.

The inaugural class of 24 student scholars came from 12 historically Black colleges and universities (HBCUs), including UNCF-member institutions Clark Atlanta University and Tuskegee University to tour EA SPORTS. Other student scholars joining the tour came from Florida A&M University, Grambling State University, Hampton University, Howard University, Jackson State University, Morehouse College, North Carolina A&T State University, Morgan State University and Southern University and A&M College.

At the welcome presentation, Daryl Holt, senior vice president and general manager, EA SPORTS, shared his own unique career path at EA, offering many insights to the group. Later on, Seann Graddy, vice president, and Julie Foster, vice president, Brand, EA SPORTS, also joined the students to share how EA games like Madden NFL 23, EA SPORTS™ PGA TOUR™, EA SPORTS College Football, and others get designed, built and enhanced for players around the world.

The EA Madden Scholarships celebrate Coach Madden and his legendary career in sports and entertainment and are a key part of Electronic Arts' \$5 million John Madden Legacy Commitment to Education. John Madden's son, Mike Madden, even surprised the students with a personal welcome video that underscored how proud he and the entire Madden family were of the students and underscored his family's lifelong dedication to learning.

Madden Championship series analyst @OneGreatUser also joined in the day's activities and helped share his excitement for the game with all the students. In addition to building popular TikTok and Twitch followings, @OneGreatUser has climbed the Madden ranks over the years, including capturing the Panthers Club Championship at EA headquarters in Redwood Shores, CA, in Madden 20.

One of the day's memorable highlights was a personal guided tour of the Broadcast Studio, Motion Capture (MoCap) Studio and Art Lab at EA Orlando. The world-class creative facilities help EA game developers to build unique and intensely realistic in-game experiences. EA's Black Employee Resource Group, BEAT, also entertained the students through an inspirational session that culminated with an impromptu jam to "The Swag Song," which provided lots of laughs and many insightful questions.

EA SPORTS' Orlando studio is located in the heart of downtown Orlando's Creative Village, an urban innovation district designed to cultivate synergies between the region's emerging digital media industry and partners in education.

EA Madden's involvement in this initiative allows them to give back to the community and support the next generation of talented individuals in the gaming industry. By partnering with UNCF, an organization dedicated to providing access to higher education for underrepresented students, EA Madden is ensuring that deserving students, regardless of their financial circumstances, can pursue better futures.

INNOVATE

The HBCU Effect is Real



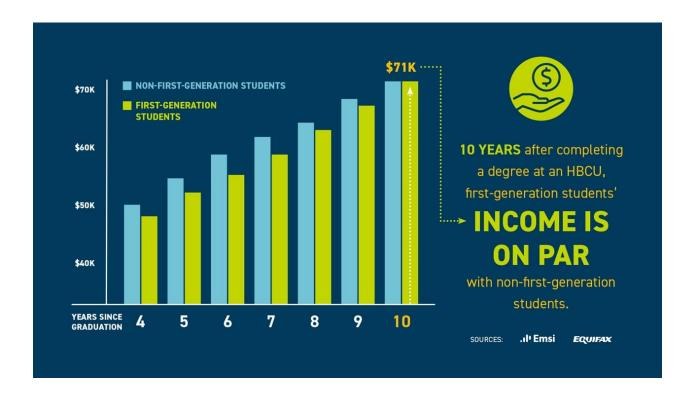
or nearly two centuries, historically Black colleges and universities (HBCUs) have consistently punched above their weight against near insurmountable odds to prepare America's Black scholars and other students of color to enter society with a comprehensive education.

UNCF's Frederick D. Patterson Research Institute (FDPRI), the nation's leading research authority on HBCUs, has continued its research on "The HBCU Effect™" to validate the purpose and significant impact of HBCUs.

"The HBCU Effect™ aims to become the authoritative source for philanthropists, educators, students, reporters and all others researching the latest information about the success of HBCU students, faculty members, the institutions themselves, and by extension, their impact on the future of the U.S. and the broader global community," said Dr. Nadrea R. Njoku, assistant vice president, FDPRI, UNCF.

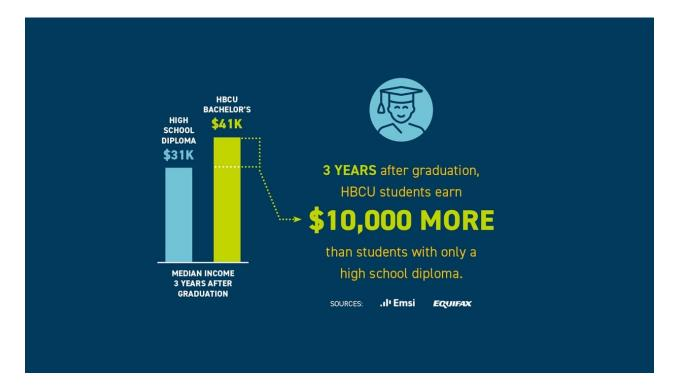
"By uncovering HBCU truth through data and research, The HBCU Effect™ will illuminate how HBCUs <u>yield</u> a high return on investment by equipping their students, in particular first-generation students, with resources to close education and wealth gaps—transforming generations," said Njoku.





HBCUs graduate low-income students, many of whom are first-generation, at higher rates than predominantly White institutions (PWIs), and these same HBCU students report greater academic and social gains than their counterparts.

However, despite their role as a catalyst for educational, economic, cultural and societal gains for students of color, HBCUs continue to lag behind in public awareness, critical financial resources and overall support. The HBCU Effect™ is changing the narrative on HBCUs and offers evidence-based research that can support the legitimacy and success of HBCUs to the public rather than leaning entirely on anecdotal evidence as has been the case in the past. A recent UNCF workforce alumni study revealed that HBCU students are very satisfied with their HBCU support networks during their time on campus and after graduation while they were pursuing opportunities in the job market. "We seek to build upon the findings from this study through deeper inquiry to understand the collective HBCU experience and specific factors that contribute to students' success while enrolled and after college to support accurate narratives about The HBCU Effect™," said Njoku.



UNCF's FDPRI has produced three major reports in The HBCU Effect™ series: "HBCUs Transforming Generations: Social Mobility Outcomes for HBCU Alumni," "Culturally Relevant Practice: Implementation among Historically Black Colleges & Universities" and "HBCUs Punching Above Their Weight." To read the individual reports, click here. UNCF's work to validate the purpose and significant impact of HBCUs shows that despite differences, better futures for all of us arise out of our common purpose—education—and goals to improve ourselves, our communities and our nation.

INNOVATE

UNCF Reimagines Online Education via the HBCUvTM Platform



he COVID-19 pandemic and related need for social distancing created unprecedented challenges for higher education institutions of all stripes, but it had a particularly pronounced impact on HBCUs.

Most of these colleges and universities were forced to pivot from in-person classroom learning to virtual with limited financial resources. In response, UNCF trained more than 2,500 faculty to develop courseware for online classes, but quickly realized the limits of current online learning management systems (LMS).

"What we learned from the pandemic was that better training isn't enough," said Dr. Shawna Acker-Ball, senior director, UNCF Teaching and Learning Center. "We need better tools and technology to deliver on the rich instruction and the strong culture of America's HBCUs and extend this transformative experience for students online."

Thankfully, just before the pandemic, UNCF began working on a new platform for community learning to put America's HBCUs at the forefront of online education.

Called "HBCUv", the shared platform is being designed and built to enable students, educators and staff to learn, develop and build community together from anywhere. HBCUv™ will provide best-in-class remote education, community engagement and career pathways to students seeking an HBCU education.

To help develop HBCUv[™], UNCF selected Deloitte Digital's <u>Ethos</u>, a new offering dedicated to using innovation to advance equity, sustainability and social welfare goals, to design and develop the platform in collaboration with UNCF and its partner institutions.

UNCF discovered that while current learning management systems do a good job at bringing education online, they makes it difficult for instructors and students to connect with each other and the communities that support student learning and engagement.

To address this challenge, HBCUv™ will have defining characteristics to ensure the experience is authentic and impactful. These include:

- Promoting Black Excellence: HBCUv[™] will be home to the best Black courses taught by the best Black minds in America and serve as a beacon to young Black talent globally.
- Creating Black Futures: HBCUv[™] will provide tools and technology that help Black students discover and design their path to a better future, including career planning and degree program matching.
- Driving Results with Data: HBCUv™ will leverage machine learning and big data to fuel predictive analytics on student performance and provide real-time feedback to instructors on lectures, assignments and assessments.

"HBCUv™ will do this by embedding the culture, community and commitment to Black excellence embodied by HBCUs into a unique online experience that will form the foundation of the future of Black education," said Julian Thompson, director of strategy, UNCF Institute for Capacity Building.

UNCF partnered with nine initial HBCUs—Benedict College, Claffin University, Clark Atlanta University, Dillard University, Jarvis Christian University, Johnson C. Smith University, Lane College, Shaw University and Talladega College—to develop and pilot the HBCUv platform.

"The inclusion of HBCU students, faculty, staff and administrators as codesigners of the platform will be an attribute of its success," said Dr. Valora Richardson, director of digital solutions and innovation, UNCF Institute for Capacity Building. "They know what they need, and we heard them."

The development of HBCUv[™] thus far has been made possible by funding from the Lilly Endowment, Citi Foundation, Bill & Melinda Gates Foundation and the Bank of America Charitable Foundation.

"This is just the beginning," said Edward Smith-Lewis, vice president, strategic partnerships and institutional programs, UNCF. "Solving for the historic inequities that HBCUs and their students and staff face will take a sustained and concerted effort from a diverse coalition of nonprofit and for-profit partners."

"For too long there has been a major innovation and investment gap between this nation's HBCUs and other higher education institutions," said Dr. Michael L. Lomax, president and CEO, UNCF. "HBCUv not only aims to close that gap, but also lead the way in online instruction and degree granting."

The HBCUv[™] prototype is expected in 2023.

INNOVATE

Inspiring Transformative Change in K-12 Education



PART OF THE 2022 NEW SCHOOLS FOR ALABAMA CONFERENCE EXPLORED HOW TO REDEFINE THE K-12 EDUCATION SYSTEM IN THE UNITED STATES SO STUDENTS OF COLOR ARE NOT AT A DISADVANTAGE WHEN SEEKING A COLLEGE DEGREE UPON GRADUATION FROM HIGH SCHOOL. DR. MICHAEL LOMAX, UNCF PRESIDENT AND CEO, RELATED HOW HBCUS ARE CHALLENGED BY MANY STUDENTS WHO LACK SKILLS NEEDED TO SUCCEED IN COLLEGE DUE TO SYSTEMIC K-12 ISSUES FACED BY BLACK STUDENTS.

uring the 2022 New Schools for Alabama/National School Foundation Association (NSFA) Conference, UNCF took center stage with an initiative aimed at reshaping the future of education in Alabama. The initiative, fueled by a commitment to address systemic issues and forge innovative solutions, was a testament to UNCF's unwavering dedication to historically Black colleges and universities (HBCUs) and the broader landscape of education.

In a powerful keynote address, UNCF's president and CEO, Dr. Michael L. Lomax, underscored the critical need to transform outcomes in K-12 education to reshape the destiny of HBCUs. His speech resonated with a call to action, emphasizing that the future of HBCUs is intricately linked to the transformation of the educational landscape.

"We cannot change outcomes at HBCUs until we change outcomes in K-12 education," Lomax declared, setting the tone for a renewed era of opportunities for generations to come. He highlighted a remarkable shift, noting that African Americans, who once left the South due to a perceived lack of opportunity, are now returning, and Alabama stands at the forefront of this trend.

Addressing the persistent inequities in Alabama's educational system, Lomax announced UNCF's commitment to collaborate with Alabama HBCUs and charter schools. The objective is clear—create new and limitless opportunities for students whose futures are inextricably tied to the quality of education they receive.

Reflecting on the historical significance of HBCUs, Lomax shared a compelling narrative. After the Civil War, Black and White missionaries united in Alabama to build schools in Black communities. These institutions not only provided primary and secondary education but also became the bedrock for training Black teachers. HBCUs played a pivotal role in breaking the cycle of non-education, with graduates making a lasting impact.

Lomax shed light on an extraordinary education initiative of the 20th century—the brainchild of Booker T. Washington and Jewish philanthropist Julius Rosenwald. Together, they addressed Black illiteracy by establishing 5,000 one-room schoolhouses across the South. Lomax urged the charter school community to learn from this model, emphasizing the importance of community engagement and ownership.

"We don't have to do this the way it's been done before. We don't have to do what other cities have done," Lomax asserted.

He called for a unified voice in advocating for community needs, urging a unique approach deeply embedded in collaboration with institutions connected to the community. Highlighting the partnership potential, he emphasized that charter schools need HBCUs, and HBCUs need charter schools. The collaboration extends to developing K-12 schools on HBCU campuses, fostering college-ready students through early college admission, and addressing the critical shortage of Black teachers—a pivotal initiative for community empowerment. Lomax stressed the importance of equipping communities with educators who understand their unique challenges and can serve as role models, contributing to the broader goal of creating a positive and impactful educational environment.

As the keynote concluded, Lomax expressed UNCF's eagerness for collaboration, envisioning a new era of education, innovation and opportunity. The movement is fueled by determination—to address inequities, eliminate disparities and provide the education that every child deserves for success in the next generation.

Lomax's speech set the stage for a pivotal session at the NSFA Conference, where UNCF and college and university leaders engaged in profound discussions on the path for a redefined K-12 education system. Panelists included Lomax, Dr. Gregory Vincent (Talladega College president), Dr. Maria Lumpkin (Stillman College vice president of strategic initiatives and chief transformation director), Bobbie Knight (Miles College president) and Dr. Ken Tucker (University of West Alabama president). The session delved into the issues facing K-12 education and explored solutions.

Lomax provided context to challenges faced by HBCUs, seeking insights into the real issues affecting students entering higher education. Vincent shared perspectives on overcoming challenges within his administration, highlighting the complexities and potential roadblocks. Tucker shared a unique perspective implementing a charter school on a college campus, offering practical insights into addressing challenges. Knight engaged in a visionary exercise, contemplating unconstrained solutions to the hurdles faced by young leaders.

Through innovative efforts being undertaken by UNCF to foster real change in the K-12 landscape, this conference became a launchpad for a new era in education—a collaborative and inclusive era that recognizes the potential of every student.

INSPIRE

Bennett College is Preparing Women of Color to Lead with Purpose, Integrity and a Strong Sense of Self-Worth



BENNETT COLLEGE STUDENTS CELEBRATE ITS 150TH ANNIVERSARY DURING 2023.

NCF-member Bennett College is one of only two all-women historically Black colleges and universities (HBCUs) in the country and one of UNCF's 37 member institutions. Founded in 1873 by formerly enslaved individuals, Bennett transitioned into a women's college in 1926 and is one of just 26 women's colleges in the United States.

In 2023, Bennett earned recognition as one of the nation's "Best Women's Colleges" by BestCollege.com. Dedicated to fostering bold women leaders, entrepreneurs and agents of social change through an integrated approach to intellectual, social and spiritual development, Bennett celebrated its 150th anniversary in 2023. Bennett College embraces the concept of being a "microcollege," which President Suzanne Elise Walsh defines as being deliberately small with an enrollment of under 1,000 students.

"Our smallness is our strength. It allows us to be nimble and flexible. Bennett College was not built for more than about 840 students. We'll never be in the 5,000-student place. This is who we are, and we are proud of it," said Walsh. "Everybody usually focuses on the number as if the number tells them something. But, if you're not keeping the students or they're not graduating, something's not working. It's not about size, it's about what kind of services you can provide. A 'microcollege' is about wrapping yourselves around students and giving them all the things that you would want in a boutique environment." Under Walsh's leadership, Bennett implemented a "minimester" system, replacing traditional semesters. This innovative approach has decreased cognitive load and increased first-year student retention to 90%. Nationwide, based on IPEDS data, retention from first to second year for full-time students is about 75.6%. President Walsh and her team used data to revamp academic structures and right-size the institution, achieving three consecutive years of positive cash flow, introduced a virtual learning option for students unable to attend in-person, created innovative business partnerships to support key administrative functions and secured a historic financial investment strategy through The Historic Fund, a venture capital fund, exceeding \$10 million. Bennett is also the first and only women's college with a U.S. Small Business Administration Women's Business Center on its campus. On the national front, Bennett ranked first in social mobility among liberal arts colleges in 2022 and was rated a Best College for Social Mobility in 2022-2023 by U.S. News & World Report, as well as receiving a designation as a Fulbright HBCU Institutional Leader for multiple years.

A United Methodist Church-affiliated institution, Bennett has accreditation status with the Transnational Association of Christian Colleges. With those outstanding credentials, Bennett College is making an impact and helping to secure better futures for us all

INSPIRE

Why I Serve: Dr. Blondean Davis, a Visionary Educator with a Passion for UNCF and HBCUs



DR. BLONDEAN DAVIS HAS HELPED RAISE MORE THAN \$10 MILLION IN SCHOLARSHIP FUNDS FOR UNCF-SUPPORTED STUDENTS

hen you think of making a difference for Black students, those who serve in the education field truly change lives. For decades, Chicagobased educator Dr. Blondean Y. Davis has raised money to support the work of UNCF and students of color to fulfill their dreams of attending college.

The former chief of schools and regions of Chicago Public Schools (CPS), Davis was responsible for the management of seven regions and 601 schools. She served as the chairperson for the CPS employee campaign for UNCF. Through those efforts, she helped to raise more than \$10 million that helped more than 4,000 students to receive scholarships to attend college.

After retiring from CPS after 30 years of service, Davis's passion for educating children led her to become the superintendent of Matteson School District 162 in 2002 and in 2010 to take on the challenge of opening a new high school.

Davis is the founder and CEO of the predominantly African American Southland College Prep Charter High School, the only charter high school to earn the state of Illinois' highest designation of "exemplary." The school has 100% college acceptance for its 10 graduating classes, whose members earned nearly \$350 million in scholarships.

Recognized nationally for her vision and leadership in education reform and raising student achievement levels, Davis is possibly the only African American woman to lead a public elementary school district while also acting as a pro bono CEO of a successful charter high school.



Davis is a member of the board of trustees of Tougaloo College in Mississippi. In 2023, she organized suburban school district superintendents to join forces with UNCF to sponsor a scholarship gala that raised more than \$200,000.

The success of UNCF, its member HBCUs and all HBCUs is driven by committed and conscientious supporters like Dr. Blondean Y. Davis, who firmly believe that "A mind is a terrible thing to waste" and work to ensure better futures for us all.

INSPIRE

Hip Hop Raised more than a Half-Million Dollars in Houston to support HBCU Students



MC LYTE, RENOWNED PIONEER FEMALE RAPPER, ROCKS THE CROWD AT 2022 HOUSTON UNCF "A MIND IS..." @ GALA, PERFORMING FOR 600 GUESTS

he 2022 Houston UNCF "A Mind is..." @ Gala was a truly epic statement for many reasons for the organization's annual development efforts. The in-person fundraiser raised a substantial near-\$600,000 sum, returning to being a live event for the first time since 2019—and pulled it off with a "hip" flip on traditional UNCF fundraising galas by wrapping it all in hip hop music.

The night was strategically themed "Hip Hop You Don't Stop" to appeal to a younger generation of philanthropists who grew up listening to a genre of music that resonates with so many.

Local legends filled the house at the event on Nov. 19 at the Houston Hilton Americas Hotel. Spelman College graduates Gaynell Floyd Drexler and Heidi McDonald Smith served as gala co-chairs. Dr. Alvia Wardlaw, curator and director, University Museum at Texas Southern University, also a Scholarly Advisory Committee member for the Smithsonian National Museum of African American History, was the gala's honorary chair.

Additional honorees included Howard University graduate Nicholas Perkins, chairman, president and CEO of Perkins Management Services Company and Black Titan Investment Corporation and the first African American to own a national hamburger franchise; Morehouse graduate Rommel Quarterman, executive managing partner at Johnny Carrabba Family Restaurants and the proud father of a current Spelman College rising junior; and Dillard University graduate Dr. Ruth J. Simmons, president of Prairie View A&M University, also the first African American president of an Ivy League institution.

As with any highly sought out event, the night included the who's who of Houston, all joining UNCF President and CEO Dr. Michael Lomax for a rousing night of hip hop history as funds were raised to support the UNCF mission.

U.S. Rep. Sheila Jackson Lee (D-TX), Houston Mayor Sylvester Turner and Houston City Council Member Tiffany Thomas were also in attendance. Huston-Tillotson University's (HTU) reigning Miss UNCF Surrender Lockridge and other HTU students networked and mingled with guests during the reception and dinner.

Major event sponsors were Waste Connections, H-E-B, ConocoPhillips, Brentwood Baptist Church, Wells Fargo, Enterprise Holdings Foundation, NABORS, and Benny and Nikki Agosto, Jr.

Highlights included the slow, loud and banging 1993 Cadillac Fleetwood parked outside the ballroom, a digital-visual storyboard filled with images showcasing hip hop culture and artists, professional break dancers from Break

Free Houston, who gave a glimpse of what can be expected at the 2024 Olympics in Paris, and a mic-dropping performance by the one and only MC Lyte.

The UNCF Houston Area Office rocked the party by surpassing its half million-dollar goal before the party ballroom doors even opened. Going into the event the team led by Area Development Director Zarinah Poole, Development Director Kaylon Beck and Administrative Assistant Jewell Bass was also supported by Mayor Turner and Houston UNCF Leadership Council member Bryce Kennard, also a graduate of Morehouse College, in securing night-of donations from the attendees.

The Houston Hip Hop Gala is an outstanding example of how galas, masked balls and other vital UNCF fundraising activities support HBCUs and their students, ensuring better futures for all Americans.

INVEST

UNCF and Gray Foundation Partnership Provides a Pathway for More New York City Students to Attend HBCUs



THE GRAY FOUNDATION WELCOMES THE NEWEST GRAY NYC SCHOLARS AT A RECEPTION AT THE BLACKSTONE EVENT CENTER IN NEW YORK CITY.

In January 2023, UNCF partnered with the Gray Foundation to launch the UNCF Gray NYC Scholars Program. The program provides scholarships and wraparound supports to help underrepresented New York City students from low-income backgrounds attend and earn their degrees at historically Black colleges and universities (HBCUs).

Funded with a \$3 million grant from the Gray Foundation, UNCF selected 11 scholars from among 79 New York City (NYC) students who were nominated by the Gray Foundation's 27 college access partners. Together, the organizations provide vital assistance to thousands of students in the college

application process. Including this new collaboration, the foundation has now committed more than \$55 million to improve college access and success for NYC youth.

The goal of the UNCF Gray NYC Scholars Program is to increase awareness of, access to and graduation from HBCUs for economically disadvantaged NYC students who might not otherwise have considered these schools. Each scholar will receive an annual scholarship of up to \$50,000 per year to help cover tuition, room, board and other related expenses.

Generous renewable scholarship awards allow students to concentrate their time and energy on academic activities, without the distraction of financial concerns. But the student support does not end there. The scholarship program's financial support is complemented by wraparound student support services that provide frequent, intentional engagement with students essential for them to successfully complete college and graduate.

Program services include a college success coach whose regular engagement and communication with scholars supports their academic progress and professional development; a mentor network to provide HBCU alumni mentors for these HBCU-bound students; and an online learning community that provides valuable online resources, tools and information designed to empower and prepare scholars for academic and personal success.

The wraparound support services have proven critical to enabling students to overcome challenges that limit successful academic outcomes—especially among students from vulnerable populations, such as low-income, first-generation college students.

In June 2023, the Gray Foundation hosted a reception in New York City for its Gray NYC Scholars, including the inaugural cohort of UNCF Gray NYC Scholars. The scholars along with members of their families and representatives from the college access organizations met with Gray Foundation co-founders Mindy and Jon Gray, as well as UNCF President and CEO Dr. Michael Lomax.

"We're excited to deepen our partnership with UNCF and build on our significant investment in expanding college access for New York City students. And we couldn't be more thrilled to welcome this new cohort of accomplished and deserving students into the Gray NYC Scholars community and help them pursue their educational aspirations at the HBCU of their

choice. We are confident that with the backing of UNCF, with its impressive track record of supporting student success, these scholars will achieve excellence in college and beyond," said Jon and Mindy Gray.

"For too long, HBCUs, which have played such an outsized role in producing this country's Black middle class, have been out of reach, and in some cases off the radar, for low-income students in New York City. This program puts HBCUs within reach and broadens the realm of viable college options so that students can choose the school that is the best fit for their interests and needs," said Gray Foundation President Charissa Fernández.

Together, UNCF and the Gray Foundation are empowering more students to achieve better futures to serve their communities and the nation.

INVEST

UNCF, Thurgood Marshall College Fund and Partnership for Education Advancement Announce Historic

Collaboration to Improve Socioeconomic Outcomes for Black Communities



TO ASSIST WITH THE EFFORTS FUNDED BY BLUE MERIDIAN PARTNERS, UNCF'S INSTITUTE FOR CAPACITY BUILDING LAUNCHED A NEW WEBSITE TO PROVIDE SUPPORT TO THE HBCU TRANSFORMATION PROJECT EFFORT.

NCF, Thurgood Marshall College Fund (TMCF) and the Partnership for Education Advancement launched a landmark collaboration recently to drive tangible, long-term progress across historically Black colleges and universities (HBCUs) and impact the Black economy.

Dubbed the HBCU Transformation Project, this first-of-its-kind collaboration aims to increase HBCU health and sustainability, improve student outcomes in retention and graduation rates, expand enrollment and increase capacity building with faculty and staff. Flexible support from the coalition focuses resources to highest priorities at each institution.

The overall initiative is structured around six interdependent sub-initiatives that work in service of supporting all HBCUs:

- Institutional improvement and innovation via TMCF, UNCF and the Partnership for Education Advancement
- Institutional and intermediary capacity building

- Increased public funding for HBCUs to rectify historic inequities
- Private capital campaign for endowments and sustainable reserves
- Community and regional economic development partnerships
- Reorienting the narratives surrounding HBCUs toward their outsized impact on social and economic mobility outcomes

Blue Meridian Partners, a pioneering philanthropic model for finding and funding scalable solutions to problems that limit economic and social mobility for America's young people and families in poverty, committed an initial \$60 million to support the HBCU Transformation Project.

Although they represent just 3% of all higher education institutions, HBCUs produce nearly 20% of all African American college graduates. HBCUs have produced more than 1 million associate, bachelor's, master's and doctoral degrees combined since 1984.

HBCUs produce 40% of all Black engineers, 40% of Black Congress members, 50% of all Black lawyers, 50% of all Black doctors, and 80% of Black judges. These professions are critical for closing the wealth gap between Black and White workers.

While HBCUs overproduce relative to their better-resourced counterparts, they have remained underfunded. Historical underfunding has led to a myriad of financial issues for HBCUs, particularly much smaller endowments relative to their peers.

"Our country has under-invested in HBCUs, which have a proven track record for unlocking student potential, driving socioeconomic mobility and serving as significant community assets," said James Runcie, president, Partnership for Education Advancement.

Recent <u>data</u> from McKinsey & Company shows that investing in HBCUs would profoundly affect the U.S. economy and help fill the social and economic gaps Black Americans experience. HBCUs are uniquely positioned to foster such advancement given their assets, experience and cultural and historical significance.

"This collaboration offers a powerful opportunity to drive positive socioeconomic impact," said Dr. Harry L. Williams, president and CEO, TMCF. "We are proud to partner on this unique, capacity-focused strategy that brings together HBCU institutional relationships and the capacity building experience of TMCF, UNCF and the Partnership for Education Advancement."

"UNCF and Thurgood Marshall College Fund have worked together for many years, and this collaboration is a continuation of our efforts to amplify support for the needs of HBCUs and the students they serve," said Dr. Michael L. Lomax, president and CEO, UNCF. "Blue Meridian Partners' support is very important and will significantly enhance the HBCU innovation and transformation work that UNCF's Institute for Capacity Building team has been pioneering for nearly two decades. This high-profile campaign will make the case to donors and to the government to elevate the profile of HBCUs and raise the support they deserve."

"HBCUs have long overperformed as engines of opportunity," added Jim Shelton, Blue Meridian Partners chief investment and innovation officer. "With this investment, we aim to significantly strengthen these institutions and student success at scale, contribute to closing racial gaps in access to opportunity and boost economic mobility and wealth-building among Black people and communities now and for generations to come."

The initiative will be executed using a cohort model of select institutions. The inaugural participating HBCUs are:

INVEST

Ralph Lauren Corporation and The Ralph Lauren Corporate Foundation Help Light the Way for HBCUs Students



RALPH LAUREN'S BLACK ADVISORY COUNCIL LAUNCHED ITS RALPH LAUREN PIN OF SOLIDARITY IN LATE 2021 TO CUSTOMERS.

ONE HUNDRED PERCENT OF THE PROFITS ARE GIVEN TO UNCF TO FUND THE NEW SCHOLARSHIP PROGRAM.

oth the Ralph Lauren Corporation and The Ralph Lauren Corporate Foundation maintain a strong partnership with UNCF, empowering students of color to pursue and earn their college degrees at HBCUs.

Executive Chairman and Chief Creative Officer Ralph Lauren characterized the company's commitment best. "Students represent the best of the human spirit. When all students have an equal chance to succeed, their dreams become realities and inspire us all." In 2022, The Ralph Lauren Corporate Foundation provided UNCF with a grant to establish The Ralph Lauren Corporate Foundation Scholarship to provide renewable two-year need-based scholarships to juniors attending one of 10 HBCUs selected by the foundation. The program provides support to students attending Bennett College, North Carolina Central University, North Carolina A&T State University, Saint Augustine's University, Tennessee State University, Tuskegee University, Cheyney University, Florida A&M University, Norfolk State University and Wiley College. As

another bite at the apple, the Ralph Lauren Corporation has a second scholarship—the UNCF-Ralph Lauren Scholarship Program, which provides awards to seniors attending any accredited four-year HBCU with unmet financial need to get them across the finish line. The program was funded by the Ralph Lauren Pin of Solidarity—a timeless, tangible symbol of allyship and unity with Black, African and African American communities; 100% of the profits from the sale of the pins were contributed to support the new scholarship. To build on a long-standing commitment to UNCF and HBCUs, Ralph Lauren Corporation has also provided in-store shopping experiences on designated days at its stores in Beverly Hills and New York City, providing a percentage of the sales on the days to UNCF. Its employees and The Ralph Lauren Corporate Foundation are staunch supporters of the annual UNCF New York Walk for Education and New York "A Mind Is..." Gala. And in recognition of Juneteenth in 2023, the company provided a percentage of sales on that day to UNCF from seven stores based in Atlanta, Beverly Hills, Boston, Chicago, Houston, New York and Washington, DC. Both the Ralph Lauren Corporation's and Foundation's support for HBCUs and students of color goes beyond financial contributions. Both arms of the organization are actively involved in creating opportunities, raising awareness and empowering individuals within these communities. As a significant philanthropic partner and ongoing supporter of HBCUs and their students, Ralph Lauren Corporation was presented with UNCF's Corporate Partner Award at the March 2023 New York UNCF "A Mind Is..." Gala. UNCF's mission to support HBCUs and their students would be near impossible to achieve if it were not for the steadfast commitment and funding support of partners like Ralph Lauren Corporation and The Ralph Lauren Corporate Foundation. They get it. And they help UNCF live up to "A mind is a terrible thing to waste, but a wonderful thing to invest in."®



Financial Statements

March 31, 2023 and 2022

(With Independent Auditors' Report Thereon)

Table of Contents

	Page(s)
Independent Auditors' Report	1–2
Financial Statements:	
Statements of Financial Position as of March 31, 2023 and 2022	3
Statement of Activities for the year ended March 31, 2023	4
Statement of Functional Expenses for the year ended March 31, 2023	5–6
Statements of Cash Flows for the years ended March 31, 2023 and 2022	7
Notes to Financial Statements	8–32



KPMG LLP Suite 900 8350 Broad Street McLean, VA 22102

Independent Auditors' Report

The Board of Directors and Members United Negro College Fund, Inc.:

Opinion

We have audited the financial statements of the United Negro College Fund, Inc. (the Organization), which comprise the statement of financial position as of March 31, 2023, and the related statements of activities, functional expenses, and cash flows for the year then ended, and the related notes to the financial statements.

In our opinion, the accompanying financial statements present fairly, in all material respects, the financial position of the Organization as of March 31, 2023, and the results of its operations and its cash flows for the year then ended in accordance with U.S. generally accepted accounting principles.

Basis for Opinion

We conducted our audit in accordance with auditing standards generally accepted in the United States of America (GAAS). Our responsibilities under those standards are further described in the Auditors' Responsibilities for the Audit of the Financial Statements section of our report. We are required to be independent of the Organization and to meet our other ethical responsibilities, in accordance with the relevant ethical requirements relating to our audit. We believe that the audit evidence we have obtained is sufficient and appropriate to provide a basis for our audit opinion.

Responsibilities of Management for the Financial Statements

Management is responsible for the preparation and fair presentation of the financial statements in accordance with U.S. generally accepted accounting principles, and for the design, implementation, and maintenance of internal control relevant to the preparation and fair presentation of financial statements that are free from material misstatement, whether due to fraud or error.

In preparing the financial statements, management is required to evaluate whether there are conditions or events, considered in the aggregate, that raise substantial doubt about the Organization's ability to continue as a going concern for one year after the date that the financial statements are available to be issued.

Auditors' Responsibilities for the Audit of the Financial Statements

Our objectives are to obtain reasonable assurance about whether the financial statements as a whole are free from material misstatement, whether due to fraud or error, and to issue an auditors' report that includes our opinion. Reasonable assurance is a high level of assurance but is not absolute assurance and therefore is not a guarantee that an audit conducted in accordance with GAAS will always detect a material misstatement when it exists. The risk of not detecting a material misstatement resulting from fraud is higher than for one resulting from error, as fraud may involve collusion, forgery, intentional omissions, misrepresentations, or the override of internal control. Misstatements are considered material if there is a substantial likelihood that, individually or in the aggregate, they would influence the judgment made by a reasonable user based on the financial statements.

In performing an audit in accordance with GAAS, we:

Exercise professional judgment and maintain professional skepticism throughout the audit.



- Identify and assess the risks of material misstatement of the financial statements, whether due to fraud
 or error, and design and perform audit procedures responsive to those risks. Such procedures include
 examining, on a test basis, evidence regarding the amounts and disclosures in the financial
 statements.
- Obtain an understanding of internal control relevant to the audit in order to design audit procedures that
 are appropriate in the circumstances, but not for the purpose of expressing an opinion on the
 effectiveness of the Organization's internal control. Accordingly, no such opinion is expressed.
- Evaluate the appropriateness of accounting policies used and the reasonableness of significant accounting estimates made by management, as well as evaluate the overall presentation of the financial statements.
- Conclude whether, in our judgment, there are conditions or events, considered in the aggregate, that
 raise substantial doubt about the Organization's ability to continue as a going concern for a reasonable
 period of time.

We are required to communicate with those charged with governance regarding, among other matters, the planned scope and timing of the audit, significant audit findings, and certain internal control related matters that we identified during the audit.

Report on Summarized Comparative Information

We have previously audited the Organization's 2022 financial statements, and we expressed an unmodified audit opinion on those audited financial statements in our report dated August 22, 2022. In our opinion, the summarized comparative information presented herein as of and for the year ended March 31, 2022, is consistent in all material respects, with the audited financial statements from which it has been derived.

KPMG LLP

McLean, Virginia August 11, 2023

Statements of Financial Position

March 31, 2023 and 2022

Assets	2023	2022
Cash and cash equivalents (notes 2b and 4) \$	43,783,759	144,848,181
Short-term investments (notes 5 and 9)	133,572,075	13,819,284
GMSP short-term investments (notes 5 and 9)	60,308,295	62,751,058
Pledges receivable, net (note 6)	241,069,307	83,311,168
Accrued investment income	2,276,316	682,774
Long term investments (notes 7 and 9)	252,769,113	230,832,867
GMSP long term investments (notes 8 and 9)	81,226,659	112,731,288
Property and equipment, net (note 10)	27,829,222	24,860,087
Collections acquired (note 11)	1,414,250	1,414,250
Other assets	4,564,097	4,601,002
Total assets \$	848,813,093	679,851,959
Liabilities and Net Assets		
Liabilities:		
Accounts payable and accrued expenses \$	14,006,217	9,835,733
Accrued wages, vacation, and other related expenses	5,957,162	4,959,156
Payable for unsettled investment trades (note 8)	14,320	13,750
Accrued distribution to member institutions	8,858,535	12,414,602
Accrued return of funds to the Gates Foundation (note 12)	16,000,000	26,000,000
Deferred revenue	7,571,107	8,210,781
Line of credit (note 13)	_	_
Bonds payable (note 14)	24,334,966	25,311,526
Total liabilities	76,742,307	86,745,548
Net assets:		
Without donor restrictions:		
Undesignated	29,108,497	27,140,131
Board designated – operating reserve (note 21)	17,580,453	16,920,571
Board designated – member distribution reserve (note 21)	4,849,654	4,807,367
Total without donor restrictions	51,538,604	48,868,069
With donor restrictions (note 15)	720,532,182	544,238,342
Total net assets	772,070,786	593,106,411
Commitments and contingencies (note 20)	<u> </u>	
Total liabilities and net assets \$	848,813,093	679,851,959

See accompanying notes to financial statements.

Statement of Activities

Year ended March 31, 2023 (with summarized financial information for fiscal year 2022)

		Without donor restrictions	With donor restrictions	Total	2022 Total
Revenue, gains, and other support: Support:					
Contributions for grants and scholarships	\$	_	300,026,632	300,026,632	153,083,173
Contributions and gifts (notes 2 and 18)	•	40,881,253	_	40,881,253	47,617,776
Bequests and legacies		8,896,387	2,706,857	11,603,244	11,669,874
Gifts-in-kind and donated services (note 17)			1,019,343	1,019,343	981,974
Total support		49,777,640	303,752,832	353,530,472	213,352,797
Investment income:					
Interest and dividends		2,234,764	3,712,119	5,946,883	3,268,407
Amortization of investment premium and discount		(27,186)	144,537	117,351	(255,792)
Realized gains		376,104	1,592,468	1,968,572	6,962,692
Unrealized losses		(1,675,652)	(10,266,491)	(11,942,143)	(685,136)
Total investment income (loss)		908,030	(4,817,367)	(3,909,337)	9,290,171
Net assets released from restrictions (note 15)		122,641,625	(122,641,625)		
Total revenue, gains, and other support		173,327,295	176,293,840	349,621,135	222,642,968
Expenses:					
Program services:					
GMSP		27,106,499	_	27,106,499	36,976,337
Scholarships and special projects		94,603,486	_	94,603,486	105,974,019
Distributions to member institutions		21,029,880	_	21,029,880	23,180,395
Institutional services		1,565,605	_	1,565,605	1,667,454
Other program services		931,640		931,640	210,696
Total program services		145,237,110		145,237,110	168,008,901
Supporting services:					
Management and general		6,742,017	_	6,742,017	7,058,357
Fundraising		18,677,633		18,677,633	16,827,758
Total supporting services		25,419,650		25,419,650	23,886,115
Total expenses		170,656,760		170,656,760	191,895,016
Change in net assets		2,670,535	176,293,840	178,964,375	30,747,952
Net assets, beginning of year		48,868,069	544,238,342	593,106,411	562,358,459
Net assets, end of year	\$	51,538,604	720,532,182	772,070,786	593,106,411

See accompanying notes to financial statements.

Statement of Functional Expenses

Year ended March 31, 2023 (with summarized financial information for 2022)

Program services – assistance to member and nonmember institutions

		Scholarships and special	Distribution to member	Institutional	Other program	Total program
	GMSP	projects	institutions	services	services	services
Distributions:						
Capital and operational support	\$ —	_	21,029,880	_	_	21,029,880
Grants and scholarships	24,207,260	49,263,930		5,200	125,000	73,601,390
Total distributions	24,207,260	49,263,930	21,029,880	5,200	125,000	94,631,270
Expenses before depreciation, amortization, and						
bad debts:						
Salaries and wages	1,251,565	8,103,095	_	963,769	307,895	10,626,324
Employee benefits	355,937	2,295,808	_	142,120	88,132	2,881,997
Advertisements and promotions	20,000	259,362	_	10,354	15,988	305,704
Professional and consulting fees	272,960	21,505,074	_	245,113	208,702	22,231,849
Information technology support	407,435	1,464,680	_	(320,376)	_	1,551,739
Office supplies and other expenses	26,603	275,901	_	246,468	5,722	554,694
Telephone	1,065	10,701	_	10,691	379	22,836
Postage and shipping	852	32,508	_	792	_	34,152
Occupancy	141,816	798,978	_	167,058	14,884	1,122,736
Printing and publications	1,200	280,871	_	51,890	5,978	339,939
Travel	81,532	1,626,199	_	44,756	53,333	1,805,820
Meetings	154,356	1,864,618	_	3,056	8,260	2,030,290
Equipment rental and maintenance	3,918	18,135	_	2,107	_	24,160
Interest expense	_	_	_	_	_	_
Indirect cost recovery	180,000	6,803,626		(7,393)	97,367	7,073,600
Total expenses before depreciation,						
amortization, and bad debts	27,106,499	94,603,486	21,029,880	1,565,605	931,640	145,237,110
Depreciation and amortization expense	_	_	_	_	_	_
Bad debt expense						
Total expenses	\$ 27,106,499	94,603,486	21,029,880	1,565,605	931,640	145,237,110

5

Statement of Functional Expenses

Year ended March 31, 2023 (with summarized financial information for 2022)

		Supporting service	es		
	Managemen		Total	Total prograi	m service and
	and	Fund-	supporting		rvice expenses
	general	raising	services	2023	2022
Distributions:					
Capital and operational support	\$ —	_	_	21,029,880	23,180,395
Grants and scholarships	4,500		4,500	73,605,890	101,167,405
Total distributions	4,500	_	4,500	94,635,770	124,347,800
Expenses before depreciation, amortization, and					
bad debts:					
Salaries and wages	7,697,278	8,146,945	15,844,223	26,470,547	22,646,443
Employee benefits	1,698,327	1,989,642	3,687,969	6,569,966	5,601,479
Advertisements and promotions	19,741	198,364	218,105	523,809	275,660
Professional and consulting fees	3,880,873	1,593,225	5,474,098	27,705,947	23,787,667
Information technology support	(1,907,071) 258,014	(1,649,057)	(97,318)	(174,246)
Office supplies and other expenses	431,583	449,070	880,653	1,435,347	1,216,174
Telephone	370,623	19,523	390,146	412,982	428,587
Postage and shipping	35,744	1,648,736	1,684,480	1,718,632	1,508,899
Occupancy	(614,378) 838,270	223,892	1,346,628	1,549,704
Printing and publications	75,912	2,977,118	3,053,030	3,392,969	2,859,366
Travel	309,058	366,380	675,438	2,481,258	358,576
Meetings	54,252	116,105	170,357	2,200,647	357,721
Equipment rental and maintenance	220,303	41,241	261,544	285,704	292,563
Interest expense	943,221	_	943,221	943,221	976,537
Indirect cost recovery	(7,073,600	<u> </u>	(7,073,600)		
Total expenses before depreciation,					
amortization, and bad debts	6,146,366	18,642,633	24,788,999	170,026,109	186,032,930
Depreciation and amortization expense	595,651	_	595,651	595,651	861,838
Bad debt expense		35,000	35,000	35,000	5,000,250
Total expenses	\$ 6,742,017	18,677,633	25,419,650	170,656,760	191,895,018

See accompanying notes to financial statements.

Statements of Cash Flows

Years ended March 31, 2023 and 2022

	2023	2022
Cash flows from operating activities:		
Change in net assets \$	178,964,375	30,747,952
Adjustments to reconcile change in net assets to net cash used in operating activities:		
Realized gains on investments	(1,968,572)	(6,962,692)
Unrealized losses on investments	11,942,143	685,136
Amortization of investment premium and discount	(117,351)	255,792
Bad debt expense	111,498	5,000,250
Depreciation and amortization	595,651	861,838
Contributions restricted for investment in endowment funds (Increase) decrease in assets:	(4,559,029)	(25,970,929)
Pledges receivable	(157,758,139)	(8,107,540)
Provision for uncollectible	_	(4,959,250)
Accrued investment income	(1,593,542)	279,586
Other assets	36,904	275,385
Increase (decrease) in liabilities:		
Accounts payable and accrued expenses	4,170,484	4,126,569
Accrued wages, vacation, and other related personnel expenses	998,006	1,473,358
Accrued return of funds to the Gates Foundation	(10,000,000)	(8,000,000)
Deferred revenue	(639,674)	(3,317,167)
Accrued distributions to member institutions	(3,556,066)	2,325,842
Net cash provided by (used in) operating activities	16,626,688	(11,285,870)
Cash flows from investing activities:		
Purchases of investments	(351,789,056)	(251,555,153)
Proceeds from sales of investments	234,190,621	301,224,515
Purchase of property and equipment	(3,675,144)	(848,800)
Net cash (used in) provided by investing activities	(121,273,579)	48,820,562
Cash flows from financing activities:		
Repayments of bonds payable	(976,560)	(943,748)
Contributions restricted for investment in endowment funds	4,559,029	25,970,929
Net cash provided by financing activities	3,582,469	25,027,181
(Decrease) increase in cash and cash equivalents	(101,064,422)	62,561,873
Cash and cash equivalents, beginning of year	144,848,181	82,286,308
Cash and cash equivalents, end of year \$	43,783,759	144,848,181
Cash paid for interest \$	943,221	976,537

See accompanying notes to financial statements.

Notes to Financial Statements
March 31, 2023 and 2022

(1) Organization

The United Negro College Fund, Inc. (UNCF) is organized as a not-for-profit entity established to assist its 37 current member institutions of higher education to raise funds from the public for their mutual support.

All participating member institutions receive distributions of unrestricted support and revenues pursuant to a formula. Support and revenue, net of expenses, raised in accordance with joint campaign agreements, is distributed 75% to the member institutions conducting the campaign. The remaining 25% is included in the regular campaign formula distribution to all member institutions. Member institutions participate in both regular and joint campaigns.

In addition, UNCF administers grants, scholarships, and other programs benefiting students, member institutions, and nonmember institutions based on donor stipulations.

In the March 2022 meeting, the Board of Directors of UNCF approved a six-year capital campaign with a goal of \$1 billion. The funds raised will enhance UNCF's endowed scholarships, increase the endowments for member institutions, provide more support for institutional capacity building, and fortify UNCF's operations and programs. The campaign is currently in its silent phase, intending to go public once approximately 80% of the goal is achieved. During the "silent phase," solicitations will be limited to a select number of prospective donors. The campaign raised approximately \$231.9 million and \$85.6 million in fiscal years 2023 and 2022, respectively. As of the end of fiscal year 2023, \$397.2 million has been raised towards the \$1 billion goal. The funds raised that have met all the accounting recognition criteria are reported as revenue on the statement of activities.

(2) Summary of Significant Accounting Policies

(a) Basis of Accounting

The accompanying financial statements of UNCF are presented in conformity with accounting principles generally accepted in the United States of America and have been prepared on the accrual basis of accounting.

(b) Cash Equivalents

Cash equivalents are liquid investments with original maturities at the date of purchase of three months or less and consist primarily of money market funds and repurchase agreements used for overnight investment purposes. Cash equivalents that are to be used for the long-term purposes of UNCF are classified as investments. Cash equivalents are valued at their carrying amount, which approximates fair value due to their short maturities.

(c) Investments

Investments are reported at fair value based on quoted market prices, or, in the case of alternative investments, at estimated values provided by the fund managers or general partners based on quoted market prices, if available, at estimated fair value utilizing net asset values or other valuation methods. Net asset value is used as a practical expedient to estimate the fair value of certain of these funds. Net asset value, in many instances, may not equal fair value.

Notes to Financial Statements March 31, 2023 and 2022

Investments classified as short-term are available for operations in the next fiscal year. The cost assigned to investments received by gift is the fair value at the date the gift is received. Unrealized and realized gains and losses are included in the accompanying statements of activities.

UNCF has authorized its investment managers to utilize financial future derivative instruments to either hedge risk or alter the exposure to certain asset classes. UNCF has established procedures to monitor and manage the use of these derivative instruments and the related market, interest and counterparty credit risks. These derivative instruments are recognized at fair value, using quoted market prices for similar instruments, within investments in the statements of financial position.

Investment income is reported net of related expenses, such as custodial fees, commission, investment advisory fees, and direct internal investment expenses.

(d) Pledges Receivable

Pledges receivable consist primarily of amounts due from unconditional promises to give by various donors. Unconditional promises to give that are expected to be collected in future years are recorded at the present value of their estimated future cash flows. The discounts on those amounts are computed using risk-adjusted interest rates applicable to the years in which the promises to give are received. Amortization of the discounts is included in contributions and gifts revenue. An allowance for uncollectible pledges receivable is provided based on Management's judgment, including such factors as prior collection history, type of contribution, and nature of fund-raising activity.

(e) Property and Equipment

Property and equipment are recorded at cost, or if donated, such assets are recorded at the estimated fair value at the date of receipt. Depreciation is computed using the straight-line method over estimated useful lives ranging from three to ten years. Buildings are depreciated over an estimated useful life of 40 years. Leasehold improvements are amortized over the lesser of the lease's remaining life or the improvements' estimated useful life. Property and equipment purchased with donor-restricted funds are reported as net assets without donor restriction upon acquisition of the assets, and the assets are placed in service.

Expenditures for repairs and maintenance are charged to expenses as incurred. UNCF follows the policy of capitalizing interest as a component of property and equipment constructed for its own use and depreciation or amortization of an asset begins when the asset is available for its intended use.

(f) Capitalized Software

Certain costs to develop or obtain internal-use software are capitalized under FASB ASC Topic 350-40, *Accounting for the Costs of Software for Internal Use*. After all substantial testing and deployment are completed and the software is ready for its intended use, internally developed software costs are amortized using the straight-line method over the software's estimated useful life.

The capitalized software in development included in the property and equipment section of the accompanied statement of position for FY2023 and 2022 were \$3,564,787 and \$848,800, respectively. These investments pertain to the costs incurred for developing the Enterprise Data Management Platform, which will serve as a centralized hub for all data distribution channels to support the

Notes to Financial Statements March 31, 2023 and 2022

organization's strategic goals and the HBCUv online community learning platform. The amortization will begin once the software is fully developed, tested, and operational.

(g) Impairment of Long-Lived Assets

UNCF reviews the carrying amounts of assets whenever events or circumstances indicate that such carrying amounts may not be recoverable. When considered impaired, the asset's carrying amount is reduced by a charge to its current fair value to the accompanying statements of activities.

(h) Collections Acquired

Accessions of collection items are capitalized at cost if the items are purchased or at their fair value on the accession date if the items are contributed. Gains or losses from deaccessions of these items are reflected in the accompanying statement of activities as changes in the appropriate net asset classes, depending on the existence and type of donor-imposed restrictions.

(i) Distributions to Member Institutions

UNCF accrues expenses due to member institutions and, occasionally, nonmember institutions of higher education up to the amount by which support and collections of pledges, including the values attributed to gifts-in-kind, exceed program, fundraising, and administrative expenses. Regular distributions and other distributions, such as joint campaigns and designated gifts, are made on an ongoing basis.

(j) Net Assets - Without Donor Restrictions

Net assets without donor restrictions consist of undesignated and board-designated net assets and include gifts, grants, investment income, or other resources where donors have not specified any purpose for which such resources are to be used. Undesignated net assets are funds currently available to support UNCF's daily operations. Board-designated net assets consist of funds without restriction designated by the Board of Directors for member distribution and operating reserves.

(k) Net Assets - With Donor Restrictions

Net assets with donor restrictions consist of assets whose use is limited by donor-imposed, time and/or purpose restrictions. The organization is permitted to use or expend the donated assets in accordance with donor restrictions. When a time and/or purpose restriction expires or is met, net assets with donor restrictions are reclassified to net assets without donor restrictions and reported in the accompanying statement of activities as net assets released from restrictions.

The net assets with donor restrictions category include gifts and bequests where donors have stipulated that the principal be maintained permanently by UNCF. These gifts are invested by UNCF's Management. Generally, no permanent restrictions have been placed on UNCF's investment earnings. However, donors specify most of the earnings to support scholarships or program development. Net gains with no permanent restrictions and that are not specified by the donors to support scholarships or program development may be used for general purposes at the discretion of the Board of Directors.

Notes to Financial Statements

March 31, 2023 and 2022

FASB ASC Topic 958-205, *Reporting Endowment Funds*, provides guidance on the net asset classification of donor-restricted endowment funds for a not-for-profit organization that is subject to an enacted version of the Uniform Prudent Management of Institutional Funds Act (UPMIFA). UNCF is subject to the State of New York's UPMIFA and has adopted FASB ASC Topic 958-205, as required. UNCF has interpreted the State of New York's UPMIFA as requiring the preservation of the fair value of the original gift as of the gift date of the donor-restricted endowment funds absent explicit donor stipulations to the contrary. As a result of this interpretation, UNCF classifies as net assets with donor restrictions held in perpetuity (a) the original value of gifts donated to the permanent endowment and (b) the original value of subsequent gifts to the permanent endowment.

The associated gains and income on donor-restricted endowment funds are classified as net assets with donor restrictions until those amounts are appropriated for expenditure by UNCF in a manner consistent with the standard of prudence prescribed by UPMIFA. In accordance with UPMIFA, UNCF considers the following factors in making a determination to appropriate or accumulate donor-restricted endowment funds:

- (1) The duration and preservation of UNCF.
- (2) The purposes for which UNCF will appropriate funds from the donor-restricted endowment fund.
- (3) General economic conditions.
- (4) The possible effect of inflation and deflation.
- (5) The expected total return from income and the appreciation of investments.
- (6) Other resources of UNCF.
- (7) The investment policies of UNCF.

From time to time, the fair value of assets associated with individual donor-restricted endowment funds may fall below the level that the donor or UPMIFA requires UNCF to retain as a fund of perpetual duration. UNCF had no such deficits on March 31, 2023, and 2022.

(I) Endowment Investment and Spending Policies

Endowment assets include those assets of donor-restricted funds that UNCF must hold in perpetuity or for a donor-specified period. UNCF has adopted investment and spending policies for endowment assets that attempt to provide a predictable stream of funding to programs supported by its endowments.

Preservation of capital is foremost, followed by preservation of purchasing power and growth of assets. The investment policy establishes an achievable return objective through the diversification of asset classes. The current long-term return objective is to attain an average annual real return (net of investment and management fees) of 5% above the Consumer Price Index (CPI). It is recognized that the real return objective will be difficult to attain in every period, but it should be attainable over the long-term. To satisfy its long-term rate-of-return objectives, UNCF relies on a total return strategy designed to deliver superior risk-adjusted returns in which investment returns are achieved through

Notes to Financial Statements

March 31, 2023 and 2022

both capital appreciation (realized and unrealized) and current yield (interest and dividends). UNCF targets a diversified asset allocation that emphasizes equity-based investments more to achieve its long-term return objectives within prudent risk parameters.

UNCF's fiscal policy governs using resources in the various endowed funds for program expenses and administrative costs. Endowment funds are used for specified purposes or over the specified time period designated by the donors. The amount of endowment funds available for use is based on the realized and unrealized cumulative investment income gains and losses in excess of the respective endowment's principal balance multiplied by 5% of the average 3-year market value. With respect to any endowment restrictions, these funds are used to support new initiatives or new one-time or short-term (2–3 years) activities, subject to the submission of a business plan that has been reviewed and endorsed by executive Management and approved by UNCF's Board of Directors. Once approval of an initiative or activity is obtained from the Board of Directors, the use of the endowment funds is incorporated into the operating budget process, and distributions are based on the budgeted amounts.

(m) Revenue Recognition

Revenue is recognized during the period in which it is earned. Revenue received in advance and not yet earned is deferred to the applicable period. Deferred revenue amounted to \$7,571,107 and \$8,210,781 as of the year ended March 31, 2023 and 2022.

(n) Donated Services

The value of certain services provided to and/or paid on behalf of UNCF's programs that are susceptible to objective measurement or valuation has been reflected in the financial statements (see note 17). Additionally, many volunteers have donated significant time to UNCF's program services and fundraising campaigns. Although the value of these services is significant, UNCF does not record such value in its financial statements since the criteria for recognition are not met in accordance with FASB ASC Topic 958-605-25, *Not-For-Profit Entities – Revenue Recognition*.

(o) Expenses

UNCF recognizes expenses during the period in which they are incurred. Expenses paid in advance and not yet incurred are deferred to the applicable period.

(p) Functional Allocation of Expenses

The costs of providing various programs and supporting services have been summarized on a functional basis in the accompanying statement of activities. The statement of functional expenses presents expenses by function and natural classification. Certain categories of expenses are attributable to both program services and supporting activities. Therefore, these expenses require allocation on a reasonable basis that is consistently applied. The allocated expenses include occupancy, salaries and benefits, and cost of technology, which are allocated based on square-footage, estimates of time and effort, and direct consumption methodology, respectively.

Notes to Financial Statements
March 31, 2023 and 2022

(q) Use of Estimates

The preparation of financial statements in conformity with accounting principles generally accepted in the United States of America requires Management to make estimates and assumptions that affect the reported amounts of assets and liabilities and the disclosure of contingent assets and liabilities at the date of the financial statements and the reported amounts of revenues and expenses during the reporting period. Actual results could differ from those estimates.

(r) Financial Instruments and Credit Risk

Financial instruments which potentially subject UNCF to concentrations of credit risk consist principally of investments, pledges receivable, and certain revenue sources. UNCF places its investments at creditworthy financial institutions. By policy, UNCF's approach has been to utilize Tier 1 banks, which are subject to greater regulatory scrutiny, possess ample capital, and have advanced risk management capabilities to minimize risks caused by concentration. Credit risk with respect to pledges receivable is generally limited, except as follows, because UNCF deals with a large number of donors and has maintained long-term relationships with these donors. Approximately 80% of pledges receivable for the fiscal year ended March 31, 2023, were from four major donors.

As of March 31, 2023, UNCF had no other significant concentration of credit risk, except as described in note 4.

(s) Fair Value Measurements

UNCF follows FASB ASC Topic 820, *Fair Value Measurements and Disclosures*, which requires additional footnote disclosures about the inputs used to develop the measurements of fair value and the effect of certain measurements reported in the accompanying statements of activities and as described in note 9.

(t) Recent Accounting Pronouncements

In February 2016, FASB issued Accounting Standards Update (ASU) No. 2016-02, Leases (Topic 842), as amended, which, along with related amendments, replaced existing capital and operating lease reporting and disclosure requirements. ASU No. 2016-02 requires, among other changes to the lease accounting guidance, lessees to recognize most leases on the statement of financial position through both a right-of-use asset and a corresponding lease liability and additional qualitative and quantitative disclosures. ASU No. 2016-02 is effective for UNCF in fiscal year 2023. UNCF has adopted this ASU as of and for the year ended March 31, 2023. The adoption of this standard did not materially impact the financial statements of UNCF.

In September 2020, the FASB issued ASU No. 2020-07, *Presentation and Disclosures by Not-for-Profit Entities for Contributed Nonfinancial Assets, Not-For-Profit Entities (Topic 958)*. This ASU increases transparency around contributed nonfinancial assets (also known as "gifts-in-kind") received by not-for-profit organizations, including transparency on how those assets are used and how they are valued. It also addresses the presentation and disclosure of contributed nonfinancial assets. UNCF has adopted this ASU as of and for the year ended March 31, 2023. The adoption of this standard did not materially impact the financial statements of UNCF.

Notes to Financial Statements

March 31, 2023 and 2022

(u) Summarized Financial Information for 2022

The accompanying financial statements include certain prior year summarized comparative information in total but not by net asset class. Such information does not include sufficient detail to constitute a presentation in conformity with accounting principles generally accepted in the United States of America. Accordingly, such information should be read in conjunction with UNCF's financial statements for the year ended March 31, 2022, from which the summarized information was derived.

(v) Reclassifications

Certain prior year amounts have been reclassified to conform to the current year's presentation.

(3) Income Taxes

UNCF is exempt from federal income taxes under Section 501(c)(3) of the Internal Revenue Code, except on net income derived from unrelated business activities. UNCF has analyzed its unrelated business activities for March 31, 2023 and 2022 and determined that no significant income taxes are due for such activities. Accordingly, no provision for income taxes has been recorded in the accompanying financial statements. Management reviews its tax position under applicable laws and has determined that there are no material uncertain tax positions that require recognition in the financial statements. UNCF files IRS Form 990 annually and is still open to examination by taxing authorities for fiscal year 2018 and later.

(4) Uninsured Cash Balances

UNCF places its cash and cash equivalents with high-credit quality financial institutions that are federally insured for \$250,000 and \$500,000 under the Federal Depository Insurance Corporation Act (FDICA) and the Securities Investor Protection Corporation (SIPC), respectively. Amounts held in excess of the FDICA limits were \$42,087,431 and \$143,401,434 on March 31, 2023 and 2022, respectively. Amounts above the SIPC limits were \$40,761,146 and \$142,344,835 on March 31, 2023 and 2022, respectively. UNCF has not experienced losses in such accounts and believes it is not exposed to any significant credit risk on its cash and cash equivalents.

(5) Short-Term Investments

Short-term investments are held, invested, and managed by UNCF and financial institutions, subject to guidelines established by UNCF, GMSP, and its respective Investment Committees. Short-term investments, at fair value, consist of the following at March 31:

		20	23
		UNCF	GMSP
Money market funds Certificates of deposit, commercial paper, and other short-term	\$	48,783,867	60,308,295
investments	_	84,788,208	
Total short-term investments	\$_	133,572,075	60,308,295

14 (Continued)

Notes to Financial Statements

March 31, 2023 and 2022

		2022		
	_	UNCF	GMSP	
Money market funds Certificates of deposit, commercial paper, and other short-term	\$	13,138,428	62,751,058	
investments		680,856		
Total short-term investments	\$_	13,819,284	62,751,058	

(6) Pledges Receivable

Pledges receivable are unconditional promises to pay certain amounts and consist of the following at March 31:

	_	2023	2022
Unconditional pledges receivable before unamortized discount and allowance for uncollectible amounts	\$	263,832,371	91,118,613
Less: Unamortized discount Allowance for uncollectible amounts	_	(15,274,715) (7,488,349)	(319,100) (7,488,345)
Net unconditional pledges receivable	\$_	241,069,307	83,311,168

Management evaluates the collectability of its receivables and records an allowance for estimated uncollectible amounts. Pledges due beyond one year were discounted at an annual rate ranging from 0.07% to 4.73%. The discount will be recognized as contributions and gifts revenue in fiscal years 2024 through 2030, as the discount is amortized using an effective yield over the duration of the contributions.

The expected future cash receipts for UNCF are as follows:

	_	2023	2022
Amounts due in:			
Less than one year	\$	72,620,038	62,633,146
One to five years	_	191,212,333	28,485,467
Pledges receivable before discount and allowance	\$_	263,832,371	91,118,613

Notes to Financial Statements

March 31, 2023 and 2022

(7) Long-Term Investments

Investments held for long-term purposes and at fair value consist of the following at March 31:

	_	2023	2022
Fixed income	\$	4,131,783	9,735,001
U.S. and global equities		97,172,606	81,610,081
Cash equivalents		5,046,126	7,456,129
Hedge funds		45,571,605	39,324,071
Designated fixed income		45,989,385	38,059,977
Private equities	_	54,857,608	54,647,608
Total long-term investments	\$_	252,769,113	230,832,867

Investments held for long-term purposes include investments for which the Board of Directors and member institutions have earmarked the proceeds from liquidating such investments to be utilized primarily for distribution equalization in low-income years and endowment funds for which donors have stipulated that the principal remain intact.

Investments in various funds held in fixed income, U.S. and global equities, hedge funds, designated fixed income and private equities are valued based on UNCF's share of net assets in the underlying investment portfolios. The respective investment managers value the underlying investment portfolios at quoted market prices or estimated fair values for positions for which there is a limited market. Management reviews and evaluates the values provided by the fund managers and general partners and agrees with the valuation methods and assumptions used in determining the fair value of these alternative investments.

During fiscal year 2016, UNCF received a restricted contribution in the form of private stock valued at \$29,967,200. This contribution is included in investments valued using NAV as a practical expedient (see note 9), along with UNCF's other holdings of illiquid private equities. The fair value of the stock at March 31, 2023 and 2022 was \$30,151,918 and \$31,947,186, respectively.

Notes to Financial Statements

March 31, 2023 and 2022

(8) GMSP Long-Term Investments

Investments in this portfolio are all fixed-income securities, are held for long-term purposes and at fair value, and are composed of the following at March 31:

	_	2023	2022
U.S. government securities	\$	59,451,294	70,077,128
Commercial mortgage-backed securities		317,733	393,276
Asset-backed securities		50,851	80,474
Corporate debt securities		19,894,925	38,382,235
Cash equivalents	_	1,511,856	3,798,175
Total investments held for long-term purposes		81,226,659	112,731,288
(Payable) for unsettled investment trades	_	(14,320)	(13,750)
Total GMSP investments held for long-term purposes – net of receivable	\$_	81,212,339	112,717,538

As a dedicated defeasance portfolio, these securities have definite stated maturities and predictable cash flows. GMSP long-term investments are accounted for based on the trade date. Consequently, there were \$14,320 and \$13,750 payable for unsettled trades at March 31, 2023 and March 31, 2022, respectively. These investment payables are reported separately in the accompanying statements of financial position.

(9) Fair Value Measurements

Fair value is the price that would be received to sell an asset or paid to transfer a liability in an orderly transaction between market participants at the measurement date (exit price). UNCF utilizes market data or assumptions that market participants would use in pricing the asset or liability, including assumptions about risk and the risks inherent in the inputs to the valuation technique. These inputs can be readily observable, market corroborated, or generally unobservable. UNCF primarily applies the market approach for recurring fair value measurements and endeavors to utilize the best available information. Accordingly, UNCF utilizes valuation techniques that maximize the use of observable inputs and minimize the use of unobservable inputs.

UNCF is able to classify fair value balances based on the observability of those inputs. UNCF's assessment of the significance of a particular input to the fair value measurements requires judgment and may affect the valuation of fair value of assets and liabilities and their placement within the fair value hierarchy levels. Also, the time between inception and performance of the contract may affect the fair value. The determination of fair value may, therefore, affect the timing of recognition of revenues and change in net assets.

Notes to Financial Statements March 31, 2023 and 2022

FASB ASC Topic 820 establishes a fair value hierarchy that gives the highest priority to unadjusted quoted prices in active markets for identical assets or liabilities (Level 1 measurements) and the lowest priority to measurements involving significant unobservable inputs (Level 3 measurements). The three levels of fair value hierarchy are as follows:

Level 1 Inputs: Valuation based on quoted prices in active markets for identical assets or liabilities that a reporting entity has the ability to access at the measurement date, and where transactions occur with sufficient frequency and volume to provide pricing information on an ongoing basis.

Level 2 Inputs: Valuation based on inputs other than quoted prices included within Level 1 that are observable for the asset or liability, either directly or indirectly. Inputs include quoted prices for similar assets or liabilities in active markets, quoted prices for identical or similar assets or liabilities in markets that are not active, that is, markets in which there are few transactions, prices are not current, or prices vary substantially over time.

Level 3 Inputs: Valuation based on inputs that are unobservable for an asset or liability and shall be used to measure fair value to the extent that observable inputs are not available, thereby allowing for situations in which there is little, if any, market activity for the asset or liability at the measurement date. This input, therefore, reflects UNCF's and other independent third parties if and where available, assumptions about what market participants would use in pricing the asset or liability developed based on the best information available in the circumstances. This classification does not imply a lack of liquidity in the investment. UNCF has a target allocation of approximately 22% nonmarketable alternative investments (private equity). Further, 56% and 46% of the UNCF long-term portfolio have monthly or better liquidity, while approximately 22% and 30% of this portfolio has quarterly liquidity via its marketable alternative investments held at March 31, 2023 and 2022, respectively. UNCF carefully monitors these positions by conducting periodic asset allocation and performance reviews. There were no level 3 investments noted in the current year.

All short-term investments (see note 5) are classified as Level 1 investments under the FASB ASC Topic 820 hierarchy.

The following tables present UNCF's long-term investments (see note 7) that are measured at fair value on a recurring basis as of March 31, 2023 and 2022:

	-	Level 1	NAV	2023 Totals
Investments:				
U.S. and global equities	\$	21,794,387	_	21,794,387
Designated fixed income		45,989,385	_	45,989,385
Cash equivalents Investments valued using NAV as a practical		5,046,126	_	5,046,126
expedient .	_		179,939,215	179,939,215
Total	\$	72,829,898	179,939,215	252,769,113

Notes to Financial Statements
March 31, 2023 and 2022

	 Level 1	NAV	2022 Totals
Investments:			
U.S. and global equities	\$ 8,447,941	_	8,447,941
Designated fixed income	38,059,976	_	38,059,976
Cash equivalents Investments valued using	7,456,128	_	7,456,128
NAV as a practical expedient	 	176,868,822	176,868,822
Total	\$ 53,964,045	176,868,822	230,832,867

The following table presents the GMSP's long-term investments (see note 8) that are measured at fair value on a recurring basis as of March 31, 2023 and 2022:

	_	Level 1	Level 2	2023 Totals
Investments:				
U.S. government securities	\$	59,451,294	_	59,451,294
Commercial mortgage backed securities		_	317,733	317,733
Asset-backed securities		_	50,851	50,851
Corporate debt securities		19,894,925	_	19,894,925
Cash equivalents	_	1,511,856		1,511,856
Total	\$_	80,858,075	368,584	81,226,659

	_	Level 1	Level 2	2022 Totals
Investments:				
U.S. government securities	\$	70,077,128	_	70,077,128
Commercial mortgagebacked securities		_	393,276	393,276
Asset-backed securities		_	80,474	80,474
Corporate debt securities		38,382,235	_	38,382,235
Cash equivalents	_	3,798,175		3,798,175
Total	\$_	112,257,538	473,750	112,731,288

Notes to Financial Statements

March 31, 2023 and 2022

The following methods and assumptions were used to estimate the fair value of each class of financial instrument for which it is practicable to estimate that value:

Equities – UNCF's holdings of equity securities refer to both *U.S.* and *Global Equities* and thus represent the publicly listed shares on regulated exchanges of various companies or commingled investment funds holding these types of securities. As publicly listed securities, prices and thus valuations are readily available via regular trading between specialists, market makers and multiple principals and agents. Bid and offer quotes are continuously available. The commingled investment funds are valued using net asset value.

Fixed Income – *Fixed Income* and *designated fixed income* securities are comprised of U.S. and global government bills, notes and bonds (including agency issues, Treasury Inflation Protection Securities and various zero-coupon issues) and also various types of corporate bonds (including asset-backed securities, both residential and commercial mortgage-backed securities and debentures) or commingled investment funds holding these types of securities. Some of the designated fixed-income securities are readily determinable marketable securities whose quoted prices are available in the open market. The remaining fixed-income securities are based on net asset values as a practical expedient for fair value.

Alternative Investments – UNCF's alternative investments fall into one of two categories – *Private Equity* and *Hedge Funds*. Individual holdings within the alternative investments may include investments in both nonmarketable (unlisted) and marketable (listed, publicly traded) securities. UNCF's alternative investments are held in various classes of investments. Given the absence of market quotations for some of these investments, fair value is estimated using net asset value as a practical expedient.

While these financial instruments contain varying degrees of risk, UNCF's exposure with respect to each such investment is limited to its carrying amount (fair value as described above) in each investment. The financial statements of the investees are audited annually by nationally recognized independent auditors. In addition, UNCF has implemented a system whereby its own master custodian performs monthly and/or quarterly reconciliations with all of its outside managers and a comprehensive annual review that is timed to coincide with UNCF's fiscal year-end.

Cash Equivalents – Cash Equivalents are invested in traditional money market funds that target a stable, daily net asset value and are regulated under the Investment Company Act 1940. These conventional money market funds are restricted to invest only in those securities permissible under Rule 2a-7 of the Investment Company Act of 1940 and typically refer to the high-quality rated debt instruments of various issuers that have maturities of 3-months or less, with a weighted average maturity of 60 days or less and with no more than 5% in any one issuer. These money market instruments include Treasury Bills, Certificates of Deposit, commercial paper, repurchase agreements and other acceptable short-term debt instruments.

Notes to Financial Statements March 31, 2023 and 2022

Investment Derivatives – UNCF's investment managers may employ derivatives to manage market risks, arbitrage mispricing of securities, or replicate long or short positions cost-effectively. In no instance are derivatives used to speculate or leverage positions. All derivative investments are carried at fair value and are reported in investments on the statement of financial position. The derivatives are held with two different counterparties and are subject to master netting agreements. The master netting agreements allow UNCF to offset net positions by counterparty and available collateral held. Financial futures contracts have a fair value of \$(4,821,305) and \$(6,758,125) at March 31, 2023 and 2022, respectively. The fair value for these contracts is reported as GMSP long-term investments.

Methodology and Process

UNCF's Management and UNCF's investment advisor, both working in conjunction, (i) perform ongoing due diligence on outside managers, including, among other things, vetting, monitoring developments involving operations, firewalls, and best practices, and compliance oversight; (ii) ensures proper benchmarking where applicable against certain indexes (e.g., MSCI EAFE, MSCI Emerging Markets, Barclays Aggregate Bond Index, HFR, S&P 500 Index, and Dow Jones Industrial Average, among others); and (iii) reports on changes in overall market conditions. The investment advisor and UNCF Management also have regular calls with the Management of the outside fund managers, conduct periodic in-person and on-site meetings, and conduct frequent and ad hoc meetings with the investment committee, as necessary.

UNCF's Management and the investment advisor also analyze and report to the investment committee on the portfolios' overall performance and compliance. Finally, the UNCF Management and the advisor make regular proactive recommendations for the investment committee to consider to improve the general Management and performance of the portfolio.

The following table summarizes UNCF's investments with a reported NAV as of March 31, 2023:

Investment type		Fair value	Redemption frequency	Redemption notice period (days)
U.S. and global equities	\$	75,378,219	Daily, monthly, quarterly	1–60 days
Hedge funds		45,571,605	Monthly, quarterly, annually	8–95 days
Fixed income		4,131,783	Daily, quarterly, annually	10–90 days
Private equities	_	54,857,608	N/A	N/A
	\$_	179,939,215		

Notes to Financial Statements

March 31, 2023 and 2022

The following table summarizes UNCF's investments with a reported NAV as of March 31, 2022:

Investment type		Fair value	Redemption frequency	Redemption notice period (days)
U.S. and global equities	\$	73,162,140	Daily, monthly, quarterly	1–60 days
Hedge funds		39,324,072	Monthly, quarterly, annually	8–95 days
Fixed income		9,735,001	Daily, quarterly, annually	10–90 days
Private equities	_	54,647,609	N/A	N/A
	\$_	176,868,822		

UNCF's investments in U.S. and global equities, and fixed-income asset classes, which are recorded at net asset value, and represent investments in various commingled investment funds and other marketable securities.

UNCF's investments in hedge funds seek to provide investors with maximum capital appreciation while limiting downside risk. It does so by investing with a diversified group of hedge funds and fund-of-funds. Where hedge funds take direct positions, fund-of-funds invest with underlying sub-managers that employ various hedging strategies, typically by simultaneously investing in long and short positions in various securities. These funds may utilize leverage to magnify the effects of securities selection, especially price movements. Additionally, most of UNCF's hedge fund positions were out of the mandatory lock-up periods.

UNCF's investments in private equities seek to provide investors with reasonable returns compared to comparable market indexes utilizing a pool of nonmarketable private equity funds. The funds have different lock-up structures, leading to varying withdrawal restrictions or possible capital redemptions. The typical cycle provides for an initial investment period usually ranging anywhere from 1-5 years, followed by a growth and management phase that typically runs anywhere from 2-10 years or longer. Over this period, capital is periodically called and distributed according to the realization/distribution of investment earnings and/or returns.

UNCF does not intend to sell any funds at an amount different from the net asset value per share at March 31, 2023 and 2022. Outstanding funding commitments for nonmarketable alternative investments, based on the terms of the underlying investment agreements, amounted to \$14,762,150 and \$13,303,926 as of March 31, 2023 and 2022, respectively.

Notes to Financial Statements March 31, 2023 and 2022

(10) Property and Equipment

Property and equipment utilized at national headquarters and regional field offices are summarized as follows:

	_	2023	2022
Land	\$	6,350,000	6,350,000
Building and improvements		23,294,701	23,294,701
Furniture and fixtures		950,755	950,755
Computers and equipment		3,441,363	3,441,363
Capital Project	_	4,413,587	848,800
Total property and equipment		38,450,406	34,885,619
Less accumulated depreciation and amortization	_	(10,621,184)	(10,025,532)
	\$_	27,829,222	24,860,087

Depreciation and amortization expenses for the fiscal years ended March 31, 2023 and 2022 were \$595,651 and \$861,838, respectively.

(11) Collections Acquired

UNCF's collection items amounting to \$6,929,250 consisted of donated works of art received from the Estate of Benny Andrews Foundation, Inc. An independent appraisal was used to measure the fair value at the date of the gift. Following the donor's intent through March 31, 2021, UNCF distributed \$5,515,000 of this artwork to member colleges and other entities. As of March 31, 2023, UNCF held the remaining \$1,414,250 of this collection within a secured environment for future planned distribution.

(12) Gates Millennium Scholars Program

During the fiscal year ended March 31, 2000, UNCF received a grant from the Bill and Melinda Gates Foundation (the Foundation) for \$1 billion over 20 years or approximately \$50,000,000 per year to administer the GMSP.

The grant aims to provide scholarships, fellowships, and leadership opportunities for approximately 20,000 outstanding low-income African-American, Native-American, Hispanic-American, and Asian-American students to attend the undergraduate and graduate educational institutions of their choice. This grant is conditioned on UNCF's successful annual administration of the GMSP as determined by the administration agreement and the Foundation.

During the fiscal year that ended March 31, 2015, the Gates Foundation asked UNCF, in its role as GMSP Administrator, to present a ramp-down plan for the program projecting student enrollment and scholarship and administrative expenditures through the program's termination in the spring of 2029. Working collaboratively with the GMSP partner organizations and UNCF's leadership, the GMSP staff submitted the final plan to the Foundation in February 2017. As of March 31, 2023 and 2022, the plan accepted by the Foundation anticipates \$51,760,202 and \$78,177,019 in scholarship expenses and \$16,384,935 and \$21,430,827 in administrative expenses, respectively.

Notes to Financial Statements

March 31, 2023 and 2022

In May 2019, the original grant agreement between the Foundation and UNCF to administer the GMSP was amended and restated. The revised agreement kept the purpose of the original grant and modified the reporting schedule and due dates and added a payment schedule for the return of terminal surplus funds. UNCF agreed to return a portion of the anticipated terminal surplus funds of \$39 million over five years. The funds are to be paid to the Foundation in September of each year as follows: \$5 million in 2020, \$8 million in 2021, \$10 million in 2022, \$10 million in 2023, and \$6 million in 2024, with any remaining surplus at the terminus of the program in 2029. As of March 31, 2023, three installment payments totaling \$23 million were paid as scheduled, and the remaining \$16 million was accrued in the statement of financial position to be paid as they become due.

GMSP funds are invested and held in separate investment accounts by UNCF, and all investment gains, losses, interest, and dividends earned are restricted for the grant (see notes 8 and 9).

In accordance with FASB ASC Topic 958-605-25, revenue recognition is based on the unconditional/conditional promise to give. The restated grant agreement requires UNCF to abide by specific performance metrics. If performance metrics are not met, the grant agreement may be terminated, and any unspent funds, including the accumulated returns on invested assets, will be returned to the Foundation.

In addition, the agreement also outlines general conditions that stipulate (i) in the event of a modification, enlargement, frustration or the impossibility of achieving the purposes of the grant agreement and/or (ii) UNCF's continued failure to perform any of its duties under the restated grant agreement and/or (iii) UNCF's failure to submit an acceptable annual budget and/or (iv) a significant leadership or other material change that may adversely threaten the administration and success of the GMSP; the Foundation has the discretion to cancel the grant agreement, suspend any further payments outstanding under the grant agreement, and/or require that any portion of the funds, including the accumulated returns on invested assets, that were distributed but unexpended to be repaid or transferred to another administrator.

Due to the conditions placed in the restated grant agreement, the funding was treated as a conditional promise to give. Therefore, the funding received was not recorded as revenue in the year received but as a liability (refundable advances from a donor), with revenue being recognized in the year when the conditions are met. Returns on the GMSP investments are recognized as revenue and an increase in temporarily restricted net assets when the underlying investments generate such returns. As of March 31, 2017, all relevant conditions placed on the grant agreement had been met, or Management determined that it was remote that they would not be met, and therefore all amounts received from the Foundation had been recognized as revenue.

(13) Line of Credit

UNCF established a revolving line of credit (LOC) for a maximum amount of \$4,000,000 with Investors Bank, which became Citizens Bank in February of 2023 with a yearly renewable cycle, subject to no material changes in UNCF's financial condition. Amendment No. 4 of the LOC expired on the maturity date of October 31, 2021. The LOC was renewed on October 28, 2021, as Amendment No. 5 under the reestablished agreement, with a maturity date of October 31, 2023. There were no borrowings against the line of credit at March 31, 2023, and 2022.

Notes to Financial Statements March 31, 2023 and 2022

The line of credit arrangement has restrictive covenants. At the end of each fiscal year, UNCF must maintain unrestricted and temporarily restricted cash plus investments, excluding assets designated for the GMSP to fund long-term debt ratio of 1.25x. In addition, there are certain financial reporting covenants that UNCF must comply with. UNCF was in compliance with its financial covenants as of March 31, 2023, and 2022.

(14) Bonds Payable

(a) Series 2010 Bonds

On June 14, 2010, UNCF signed a Purchase and Sale Agreement to acquire approximately 50,000 square feet of commercial condominium units in a building to be constructed to relocate its headquarters. The total net acquisition cost was expected to be \$28,965,000. The acquisition and build-out of the space have been financed through the issuance of \$26,000,000 in tax-exempt bonds (Series 2010 Bonds) and a contribution of approximately \$2,900,000 drawn from UNCF's long-term investment fund.

These tax-exempt bonds were issued on December 23, 2010, and bear interest at a fixed percentage rate between 5% and 6.875%, with maturities ranging from one to thirty years.

As provided by the Indenture Trust, UNCF exercised the option of defeasance on the Series 2010 Bonds. On August 6, 2015, \$31,565,000 of the District of Columbia special obligation bonds (Series 2015 Bonds) with an interest rate of 3.61% were issued to advance refund of \$25,195,000 of the Series 2010 outstanding bonds. The net proceeds of \$30,931,769 (after payment of \$633,231 in underwriting fees and other issuance costs) were used to purchase U.S. government securities. Those securities were deposited in an irrevocable trust with an escrow agent to provide for all future bond debt service payments through July 1, 2020. As a result, the bonds are defeased and the liability for those bonds and related unamortized deferred financing costs have been removed from the financial statements.

(b) Series 2015 Bonds

The Series 2015 Bonds are special obligations of the District of Columbia (the District), the principal of, redemption premium, if any, and interest on which are payable solely from the revenues received under the Loan Agreement for the Series 2015 Bonds between the District and UNCF (Loan Agreement) and, to the extent provided in the Indenture Trust, dated August 1, 2015, between the District and the Trustee, pursuant to which the Series 2015 Bonds are currently issued and outstanding. Investors Bank purchased the Series 2015 Bonds under and upon the terms and conditions outlined in the Bond Purchase and Continuing Covenants Agreement as of August 6, 2015, between Investors Bank and UNCF. Investors Bank was acquired by Citizens Bank in FY2023. However, this acquisition did not affect the terms and conditions of the original agreement. Actual interest expenses incurred in 2023 amounted to \$943,221 and are included in the accompanying statements of activities.

To evidence and secure its obligations under the Loan Agreement, UNCF has executed a promissory note (Series 2015 Note) in the principal amount of \$31,565,000.

Commencing September 1, 2015, principal and interest payments are due monthly, with all outstanding amounts related to the 2015 Series Note due on August 1, 2040. The Series 2015 Note is an unconditional general obligation of UNCF.

Notes to Financial Statements

March 31, 2023 and 2022

At March 31, 2023, the total amounts outstanding on the Series 2015 Bonds were as follows:

Year ending March 31:		
2024	\$	1,035,000
2025		1,080,000
2026		1,120,000
2027		1,160,000
2028		1,200,000
Thereafter		19,195,000
Deferred financing cost	_	(455,034)
	\$_	24,334,966

(c) Restrictive Covenants

UNCF must maintain a liquidity ratio of 1.25 to 1. Compliance will be based solely on the assets of UNCF, exclusive of the GMSP. In addition, there are also certain financial reporting covenants that UNCF must comply with. UNCF complied with all of its financial covenants as of March 31, 2023 and 2022.

(d) Deferred Financing Costs

UNCF's bond financing costs for the years ended March 31, 2023 and 2022, such as underwriter fees, legal fees, and other direct expenses, amounted to \$455,034 and \$483,474, respectively, and are included in the accompanying statements of financial position. These costs are amortized using the straight-line method, which approximates the effective interest method over the maturity of the respective debt. Amortization expenses amounted to \$28,440 for the years ended March 31, 2023 and 2022.

(15) Net Assets with Donor Restrictions

Net assets with donor restrictions consist of the unspent portion of contributions and gifts received by UNCF, which have been restricted by the donor to be used for the purposes summarized below:

	_	2023	2022
Scholarships and special projects	\$	488,229,583	289,587,187
Perpetual in nature		110,124,497	105,565,468
GMSP	_	122,178,102	149,085,687
	\$_	720,532,182	544,238,342

Notes to Financial Statements March 31, 2023 and 2022

Net assets with donor restrictions were released from restrictions for the following purposes:

	-	2023	2022
Scholarships and special projects GMSP	\$	95,535,126 27,106,499	106,184,715 36,976,337
	\$	122,641,625	143,161,052

(16) Endowment Net Asset Classifications

UNCF's endowments consist of 186 programs established for the purpose of funding scholarships. Net assets associated with the endowment funds are classified and reported based on the existence or absence of donor-imposed restrictions.

Changes in endowment net assets for the year ended March 31, 2023, are as follows:

Without

		donor restrictions	With donor r	estrictions	
	_	Board designated	Purpose restricted	Perpetual in nature	Total
Net assets, beginning of year	\$	6,773,699	43,121,181	105,565,468	155,460,348
Investment return: Investment income Net realized and unrealized losses		151,823 (1,083,312)	576,431 (3,841,066)	_	728,254 (4,924,378)
	-	(1,063,312)	(3,641,000)		(4,924,376)
Total investment losses		(931,489)	(3,264,635)	_	(4,196,124)
Contributions Transfers		3,500,000		4,559,029 —	8,059,029 —
Appropriation of endowment income for expenditure	_	(571,227)	(4,897,727)		(5,468,954)
Net assets, end of year	\$_	8,770,983	34,958,819	110,124,497	153,854,299

Notes to Financial Statements

March 31, 2023 and 2022

Changes in endowment net assets for the year ended March 31, 2022, are as follows:

Without

	donor restrictions	With donor	restrictions	
	Board designated	Purpose restricted	Perpetual in nature	Total
Net assets, beginning of year \$	5,318,917	39,892,650	79,394,539	124,606,106
Investment return: Investment income Net realized and unrealized	6,653	27,182	_	33,835
gains	2,040,901	7,962,655		10,003,556
Total investment return	2,047,554	7,989,837	_	10,037,391
Contributions Transfers Appropriation of endowment income for expenditure	 (592,772)	— — (4.761,306)	25,970,929 200,000	25,970,929 200,000 (5,354,078)
Net assets, end of year \$	6,773,699	43,121,181	105,565,468	155,460,348

(17) Gifts-In-Kind and Donated Services

UNCF has received renewable one-year subscriptions to Bloomberg Terminal services as donations for its member institutions. Currently, eight of these institutions are utilizing the services. The market value of these services is determined by Bloomberg annually. As of March 31, 2023, and 2022, the fair value of these specialized services was reflected in the statement of activities as \$1,019,343 and \$981,974, respectively.

(18) Other Fundraising Activities

(a) Special Events

UNCF raised \$18,540,415 and \$15,591,941 in contributions from special fundraising events and incurred related direct expenses of \$6,635,904 and \$3,614,017 in fiscal years 2023 and 2022, respectively. These amounts are reported in the accompanying statements of activities as contributions and gifts, net of the related direct expenses.

(b) Direct Mail

UNCF raised \$13,616,053 and \$15,851,637 in contributions through its direct mail campaigns and incurred related direct expenses of \$4,810,446 and \$4,467,222 in fiscal years 2023 and 2022, respectively.

Notes to Financial Statements

March 31, 2023 and 2022

(19) Retirement Plans

All full-- and part-time employees are eligible to participate in the retirement plan on the first day of employment. After completing one year of service, employees are eligible to receive employer contributions into the retirement plan. The plan consists of participant voluntary and contributory tax-deferred annuity plans through Teachers Insurance and Annuity Association and/or the College Retirement Equities Funds (TIAA-CREF). Based on the percentage an employee defers, UNCF makes an additional matching contribution of up to 7%.

UNCF also has supplemental agreements with certain current and past key executives. To meet these obligations, UNCF maintains annuity contracts amounting to \$2,032,264 and \$2,181,856 as of March 31, 2023 and 2022, respectively, and these are included within other assets in the accompanying statements of financial position. The liabilities associated with these agreements amounted to \$812,484 and \$604,484 as of March 31, 2023 and 2022, respectively, and are included within accrued wages, vacation, and other related personnel expenses in the accompanying statements of financial position. UNCF believes it has sufficient operating cash to account for any shortfalls between the annuity contracts and the liability owed under these agreements.

UNCF's expense related to the retirement plan and the supplemental agreements was \$1,144,017 and \$1,018,437 for 2023 and 2022, respectively.

(20) Commitments and Contingencies

UNCF leases space for its office facilities throughout the United States. One of the offices, amended in January 2023, has a term of 7 years. The other offices have remaining lease terms from month-to-month to approximately two years. None of the leases meet the requirements to be classified as finance leases, and they are, accordingly, accounted for as operating leases. UNCF has determined that it is not reasonably certain to exercise any extension options. Accordingly, the period covered by extension options is not recognized as part of the right-of-use assets and lease liabilities.

The individual lease contracts do not provide information about the rate implicit in the lease, and therefore, UNCF has elected to use a risk-free discount rate for all affected leases. UNCF has also elected to use the short-term lease practical expedient for all short-term leases.

Lease information as of and for the year ended March 31, 2023 is as follows:

Right-of-use lease assets under operating lease	\$_	775,222
Lease liabilities under the operating lease:		
Current portion	\$	302,994
Long-term portion	_	489,524
Total operating lease liabilities	\$_	792,518

Notes to Financial Statements
March 31, 2023 and 2022

Right-of-use lease assets and lease liabilities are recorded in other assets and accounts payable and accrued expenses in the statements of financial position, respectively.

At March 31, 2023, aggregate net minimum annual rental commitments under the noncancelable operating leases, having an initial or remaining term of more than one year, are as follows:

		Rental commitment	
Year ending March 31:	_		
2024	\$	325,015	
2025		120,695	
2026		84,909	
2027		87,012	
2028		89,124	
Thereafter		160,846	
Total operating lease		867,601	
Less: present value adjustment	_	(75,083)	
Total lease liabilities	\$	792,518	

Rent expenses under these leases amounted to \$711,894 and \$672,960 for the years ended March 31, 2023, and 2022, respectively.

Other

UNCF is a party to various legal actions and claims arising in the ordinary course of its business. UNCF's Management believes that their ultimate disposition will not adversely affect UNCF's financial position or the results of its operations.

Notes to Financial Statements

March 31, 2023 and 2022

(21) Liquidity and Availability of Resources

UNCF's financial assets available within one year of the statement of financial position date for general expenditures are as follows:

	March 31, 2023	March 31, 2022
Cash and cash equivalents	\$ 43,783,759	144,848,181
Short-term investments	193,880,370	76,570,342
Long-term investments	333,995,772	343,001,295
Accrued investment income	2,276,316	682,774
Receivables, net	241,069,307	83,311,168
Assets held for supplemental employee benefits, net	576,248	1,009,767
Assets held for partner organizations, net	321,772	710,957
Total financial assets, end of year	815,903,544	650,134,484
Less those unavailable for general expenditure within one year, due to:		
Time restricted pledges due in greater than one year	(191,212,333)	(28,485,467)
Perpetual and term endowments and accumulated		
earnings, net	(145,083,316)	(148,686,649)
Purpose restricted grants, net	(371,340,077)	(353,017,056)
Unfunded capital commitments	(14,762,150)	(13,303,926)
Distribution commitments to UNCF member institutions	(8,858,535)	(12,414,602)
Operating reserve	(17,580,453)	(16,920,571)
Member distribution reserve	(4,849,654)	(4,807,367)
Return of funds to the Gates Foundation	(16,000,000)	(26,000,000)
Total financial assets unavailable for general		
expenditures within one year	(769,686,518)	(603,635,638)
Total financial assets available for general		
expenditures within one year	\$ 46,217,026	46,498,846

UNCF's current-year revenue adequately covers current-year operating expenditure. UNCF has certain donor-restricted assets limited to use, which are available for general expenditure within one year in the ordinary course of operations. Accordingly, these assets have been included in the qualitative information above. UNCF maintains cash and highly liquid securities sufficient to meet anticipated cash needs for operations, capital commitments, and member distributions.

Notes to Financial Statements

March 31, 2023 and 2022

As part of the liquidity management plan, the governing Board designated \$500,000 of the fiscal year 2023 operating surplus to the operating reserve, bringing the total operating and member distribution reserves to \$17.6 million and \$4.9 million, respectively, as of March 31, 2023, and \$16.9 million and \$4.8 million, respectively, as of March 1, 2022. These reserves are established with the objective of setting the funds aside to be drawn upon in the event of financial distress or an immediate liquidity need resulting from circumstances outside of the typical life cycle of converting financial assets to cash or settling financial liabilities. UNCF's target for the operating reserve is a total of \$40 million which was determined based on Management's judgment about the appropriate amount of funds to have set aside in addition to working capital. The operating recovery and member distribution reserve balances are held in the cash and cash equivalents and long-term investments lines and presented as Board designated net assets without restriction on the statements of financial position.

Additionally, UNCF maintains a \$4 million line of credit, as discussed in more detail in Note (13). As of March 31, 2023, \$4 million remained available on the UNCF's line of credit.

(22) Related Parties

UNCF receives contributions from donor organizations with representatives on UNCF's Board of Directors and from Board members themselves. UNCF received \$11,100,373 and \$9,653,468 in contributions from such related parties during the years ended March 31, 2023 and 2022, respectively. The contributions receivable from these related parties were \$2,650,847 and \$1,217,715 as of March 31, 2023 and 2022, respectively.

(23) Subsequent Events

Risks and Uncertainties

Due to the level of uncertainty related to changes in interest rates, market volatility, and credit risks, it is at least reasonably possible that changes in these risks could materially affect the fair value of investments reported in the accompanying statements of financial position as of March 31, 2023 and 2022.

Management has reviewed its outstanding contributions and gifts at March 31, 2023 and does not believe that the market conditions will have a material effect on the financial position of UNCF. However, Management believes that the diversification of UNCF's invested assets among various asset classes should mitigate the impact of dramatic change on any one category. Further, because the values of UNCF's individual investments have and will fluctuate in response to changing market conditions, the amount of losses recognized in subsequent periods, if any, cannot be determined. These trends may also affect donors' ability to fulfill their pledges on time.

Management's Evaluation

In accordance with FASB ASC Topic 855, *Subsequent Events*, Management has evaluated any events or transactions occurring after March 31, 2023, the statement of financial position date, through August 11, 2023, the date the financial statements were available to be issued, and noted that except for the above, there have been no such events or transactions which would require adjustments to or disclosure in UNCF's financial statements for the year ended March 31, 2023.